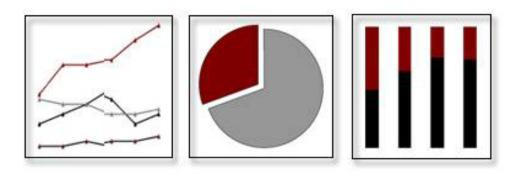
State of the Faculty Report



2012

Published Spring, 2013



TABLE OF CONTENTS

NOTES	1
CURRENT YEAR DATA	2
Total IUSM faculty	3
Total full-time faculty by basic science, clinical, and other departmen	nts 4
Total basic science department full-time faculty by rank	5
Total clinical department full-time faculty by rank	5
Total other department full-time faculty by rank	5
Full-time faculty by gender	(
Full-time affiliate faculty by gender	(
Part-time faculty by gender	6
Part-time affiliate faculty by gender	(
Full-time faculty by race/ethnicity	
Full-time affiliate faculty by race/ethnicity	7
Part-time faculty by race/ethnicity	
Part-time affiliate faculty by race/ethnicity	7
Full-time URM faculty by gender	8
Full-time faculty by rank and track	9
Deans, chairs, and regional campus directors by gender	10
Deans, chairs, and regional campus directors by race/ethnicity	10
Full-time faculty rank and track by gender	
Full-time faculty by department/regional center	12
Full-time faculty by gender and department/regional center	13
Full-time faculty race/ethnicity by department	14
TRENDS OVER TIME	11
Growth of full-time faculty by track over time	
Full-time faculty by track and gender over time	
Growth of full-time faculty in tracks by gender	
Total full-time faculty growth by gender over time	
Total URM full-time faculty members over time	
A closer look: Tenure track faculty	
A closer look: Tenure track faculty	
A closer look: Scientist track faculty	
A closer look: Scientist track faculty	
Full-time URM faculty by track over time	
RECRUITMENT AND RETENTION	27

New full-time faculty hired by gender over time	28
New URM full-time faculty hired over time	29
Attrition of full-time faculty over time	30
Attrition of full-time men faculty over time	31
Attrition of full-time women faculty over time	31
Attrition of full-time URM faculty over time	31
Attrition of full-time faculty by department (Excludes affiliates)	32
Attrition of full-time faculty by type of department	33
Attrition of full-time faculty, basic science departments	34
Attrition of full-time faculty, clinical departments	35
Attrition of full-time faculty, clinical departments (continued)	36
Attrition of full-time faculty, clinical departments (continued)	
Attrition of full-time faculty, other departments	38
Reasons for attrition of full-time faculty	39
PROMOTION AND TENURE	40
Promotion and tenure rates by gender over time: Tenure track	
Promotions by track over time	
Promotion rates by gender over time: To full professor, tenure trace	
Promotion rates by gender over time: Clinical track	
Promotion rates by gender over time: Research/scientist track	
Promotion of URM faculty over time	
Tenure extension requests aggregated over time since 1992	
By gender 47	
By race/ethnicity 47	
By rationale 47	
Tenure extension requests aggregated over time since 1992	
Approvals and denials	
Ultimate disposition	48

Notes

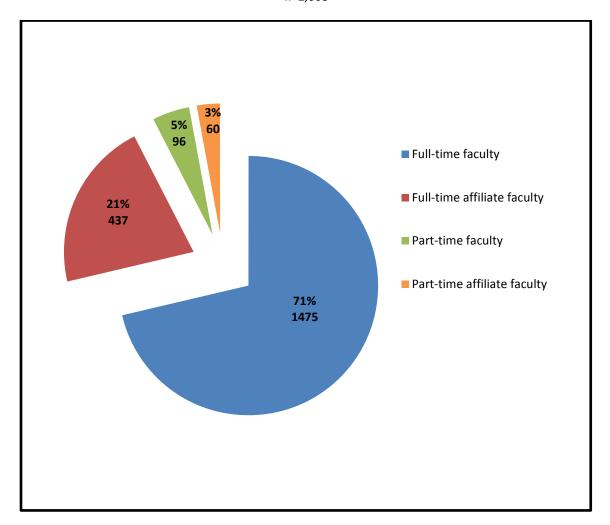
- Data for this report was gathered by IUSM Academic Administration on August 1, 2012 and are accurate as of that date.
- Prior to 2008–09, faculty in the dean's office were grouped under "Dean-Med." Starting with 2008–09, faculty in the dean's office are grouped with their department appointment.
- The designation "affiliate" is used to identify faculty who are not 100% FTE in IU's budget and are employed by other affiliated institutions such as the Eskenazi Health (Wishard), VA, IUHP, and other institutions. "Affiliate" is used only for identification of these individuals in internal databases and is not part of their published title.
- Departments are categorized as "basic science," "clinical," and "other departments." Included in "other departments" are the Ruth Lilly Medical Library (formerly Knowledge Informatics & Translation), Laboratory Animal Resource Center (LARC), Regional Centers (where not listed), Medical Sciences Program, and the Department of Public Health (now a school).
- "URM" is an abbreviation for underrepresented minority. In medicine, this includes Black/African American, Hispanic/Latino(a), Native American, and Pacific Islander.
- When n = 2,068, this includes all faculty: Academic appointees and affiliate faculty, both full-time and part-time.
- When n = 1,912, this includes only full-time academic appointees and affiliate faculty (and excludes part-time faculty)
- When n = 1,475, this includes only full-time academic appointees (and excludes affiliate faculty and part-time faculty).

IUSM State of the Faculty Report

Current Year Data

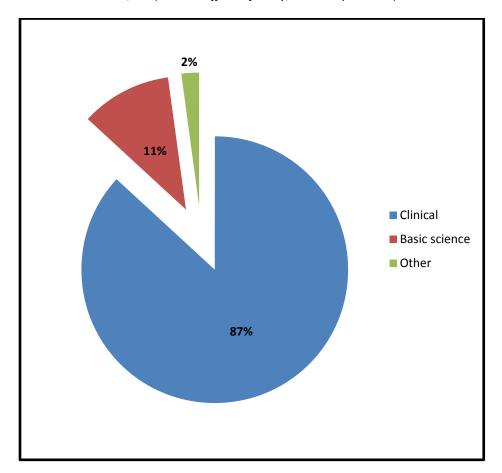
Total IUSM faculty

n=2,068



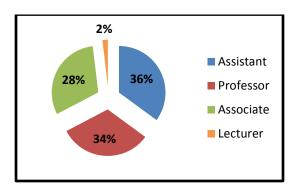
Total full-time faculty by basic science, clinical, and other departments

n=1,912 (includes affiliate faculty, excludes part-time)



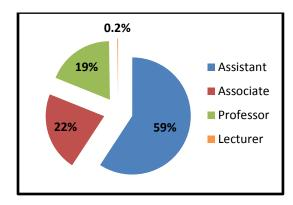
Total basic science department full-time faculty by rank

n=211 (includes affiliate faculty, excludes part-time)



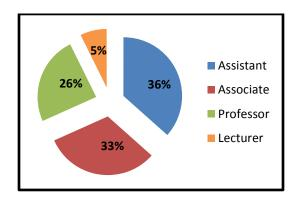
Total clinical department full-time faculty by rank

n=1,660 (includes affiliate faculty, excludes part-time)



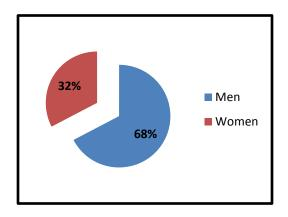
Total other department full-time faculty by rank

n=41 (includes affiliate faculty, excludes part-time)



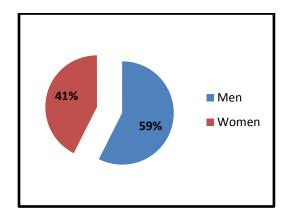
Full-time faculty by gender

n=1,475 (excludes affiliate and part-time faculty)



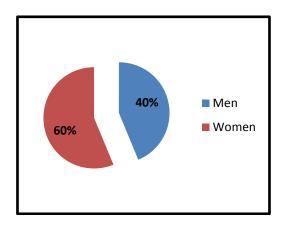
Full-time affiliate faculty by gender

n=437



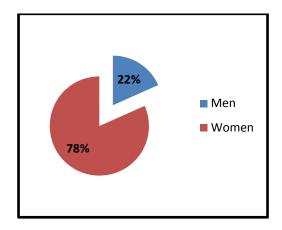
Part-time faculty by gender

n=96 (excludes affiliates)



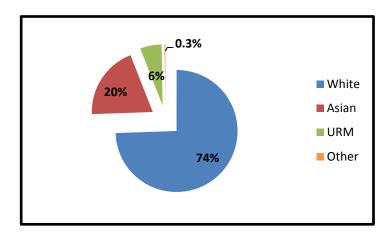
Part-time affiliate faculty by gender

n=60



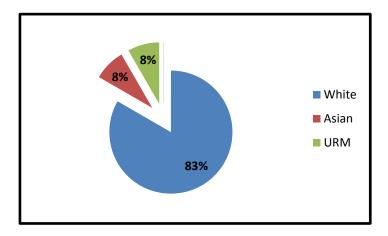
Full-time faculty by race/ethnicity

n=1,475 (excludes affiliate and part-time faculty)



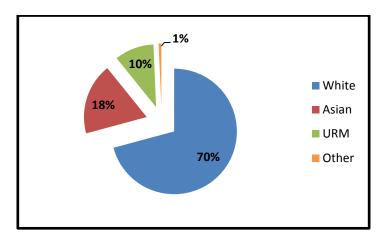
Part-time faculty by race/ethnicity

n=96 (excludes affiliates)



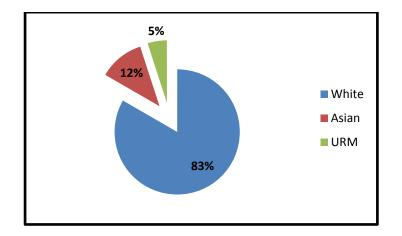
Full-time affiliate faculty by race/ethnicity

n=437



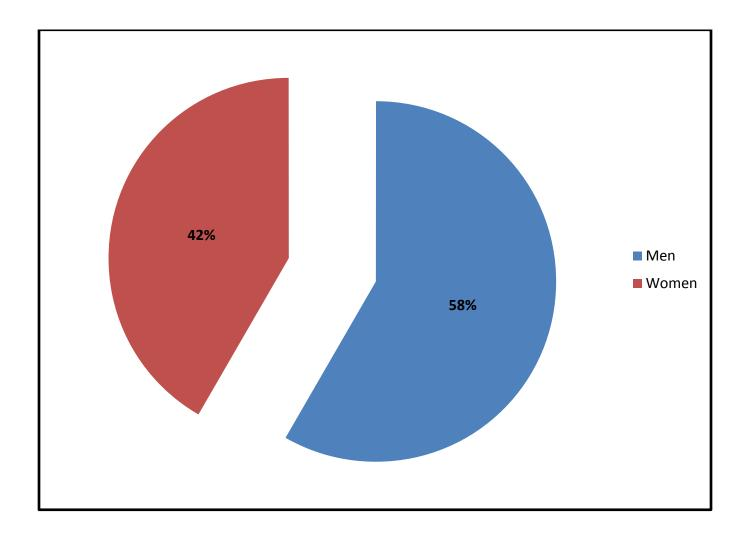
Part-time affiliate faculty by race/ethnicity

n=60



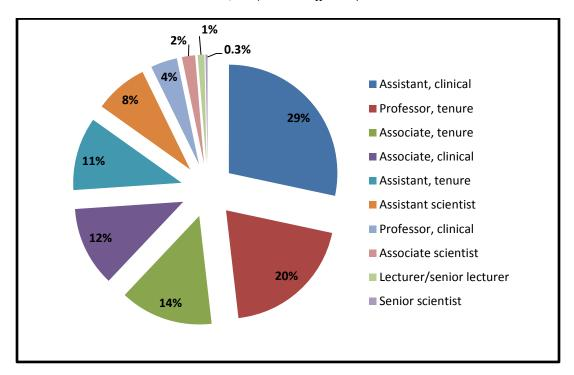
Full-time URM faculty by gender

n=84 (excludes affiliates and part-time faculty)



Full-time faculty by rank and track

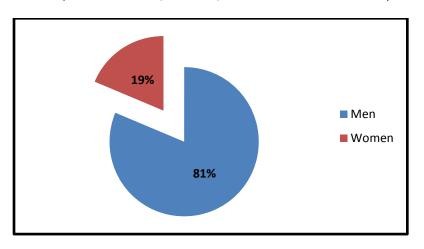
n=1,475 (excludes affiliates)*



^{*}Each page from this point forward excludes affiliate and part-time faculty unless otherwise specified.

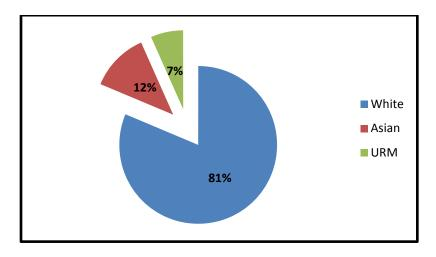
Deans, chairs, and regional campus directors by gender

n=75 (includes assistant, associate, and executive associate deans)



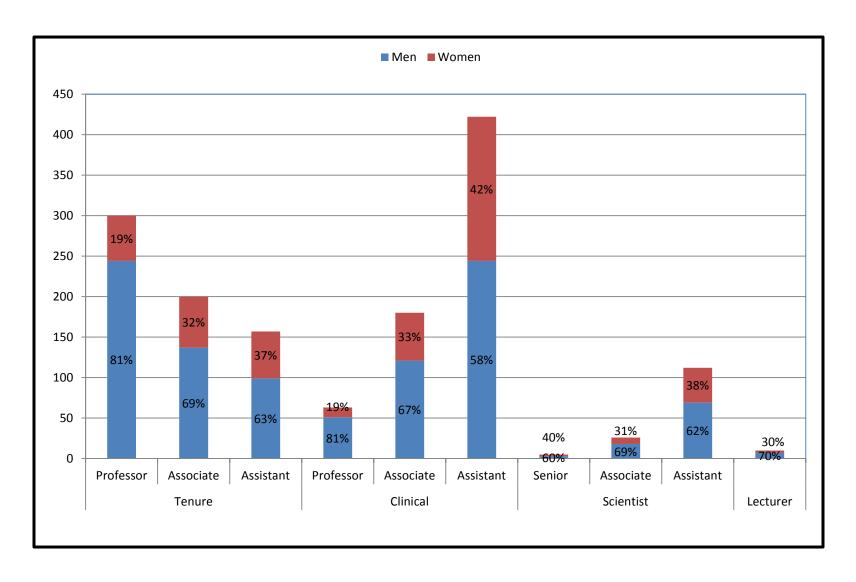
Deans, chairs, and regional campus directors by race/ethnicity

n=75 (includes assistant, associate, and executive associate deans)



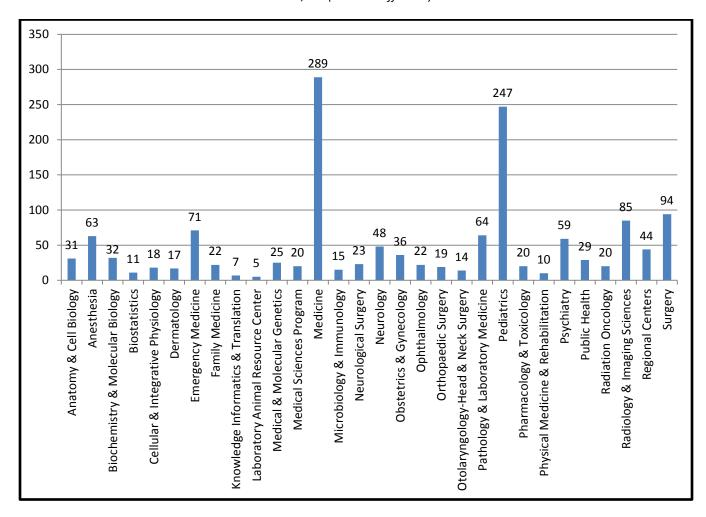
Full-time faculty rank and track by gender

n=1,475 (excludes affiliates)



Full-time faculty by department/regional center

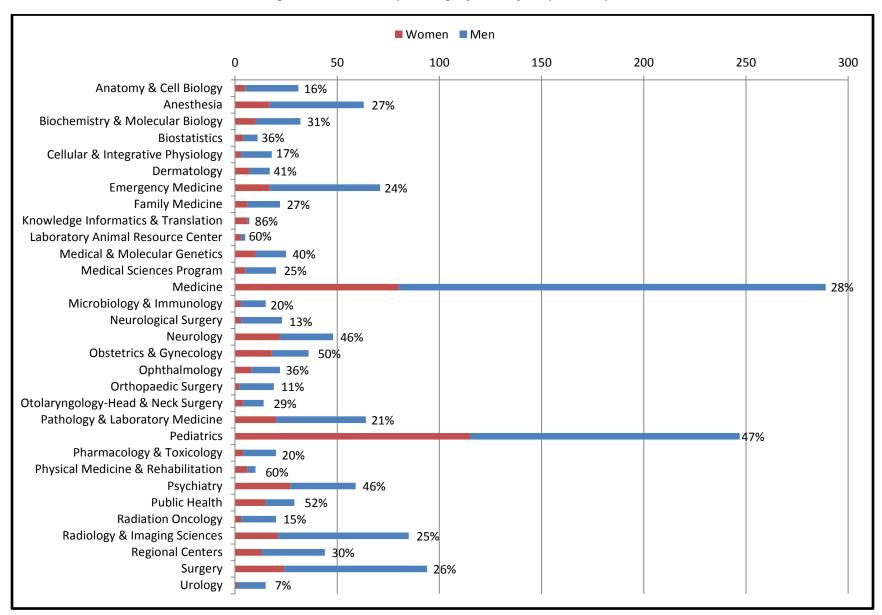
n=1,475 (excludes affiliates)



Full-time faculty by gender and department/regional center

n=1,475 (excludes affiliates)

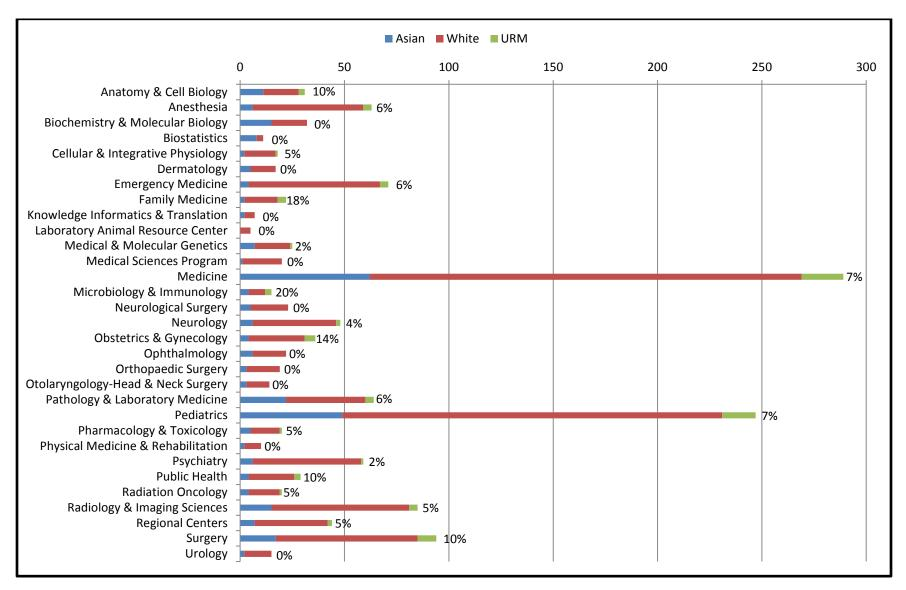
Percentage listed indicates the percentage of women faculty in the department



Full-time faculty race/ethnicity by department

n=1,475 (excludes affiliates)

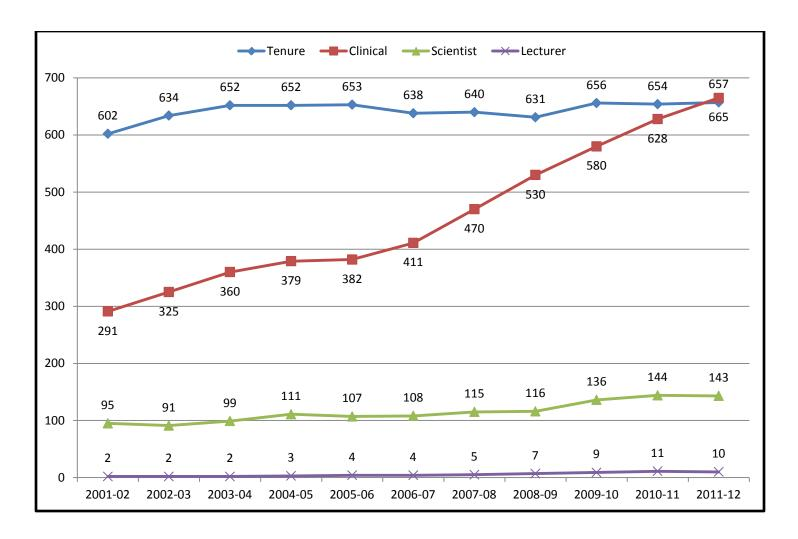
Percentage listed indicates the percentage of URM faculty in the department



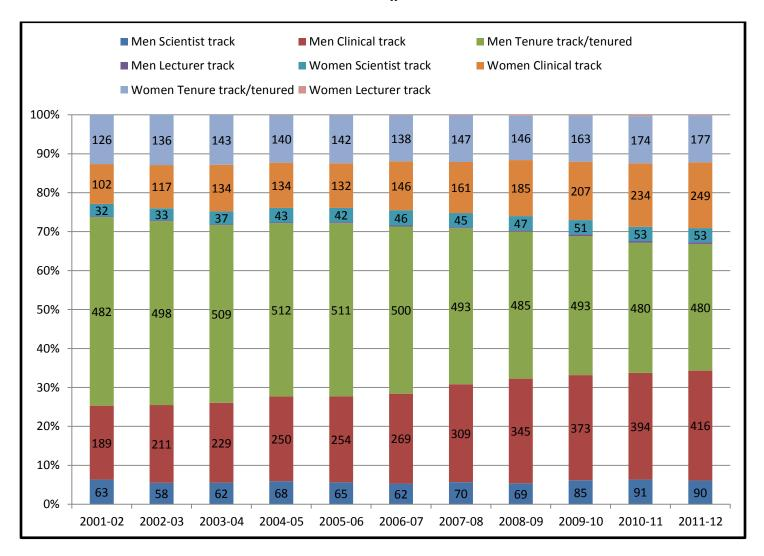
IUSM State of the Faculty Report

Trends Over Time

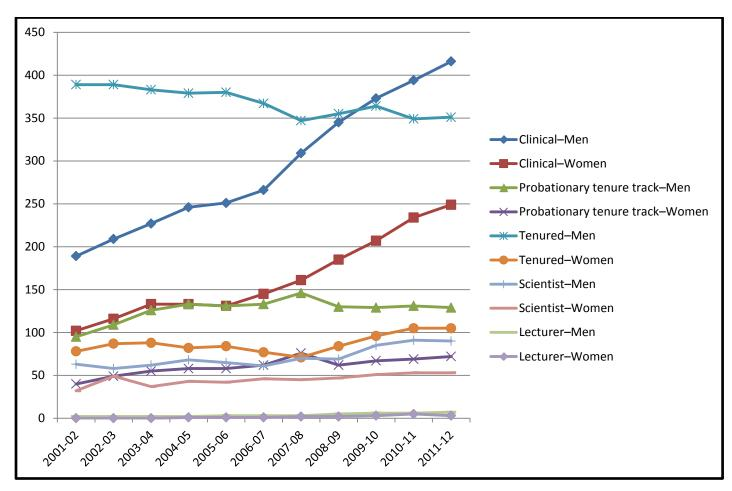
Growth of full-time faculty by track over time



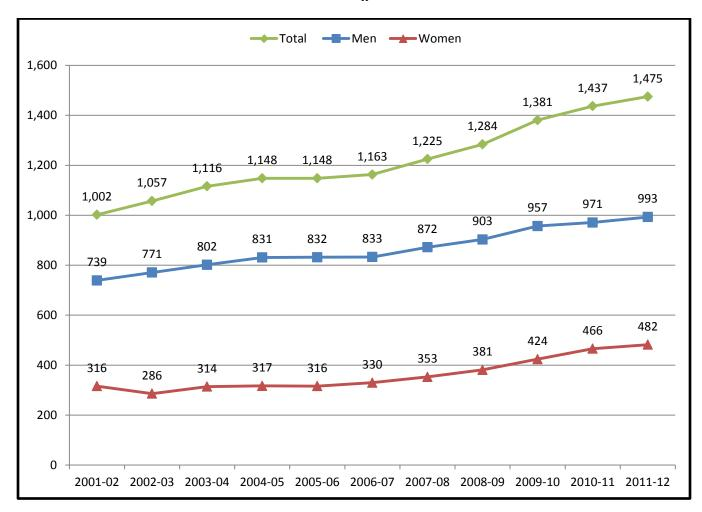
Full-time faculty by track and gender over time



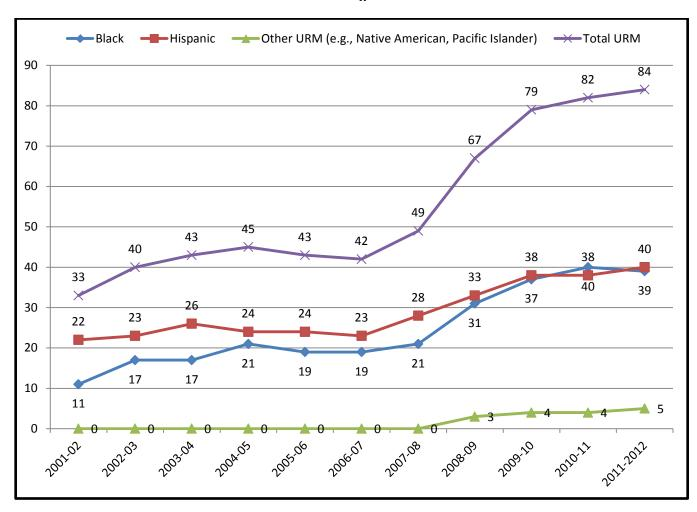
Growth of full-time faculty in tracks by gender



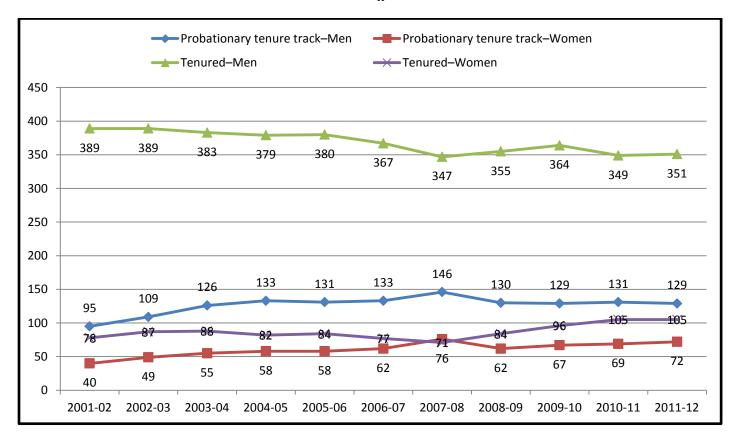
Total full-time faculty growth by gender over time



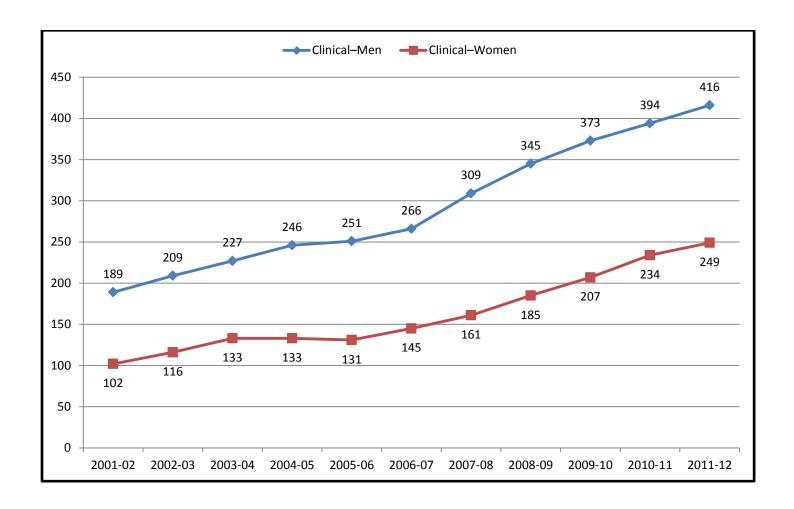
Total URM full-time faculty members over time



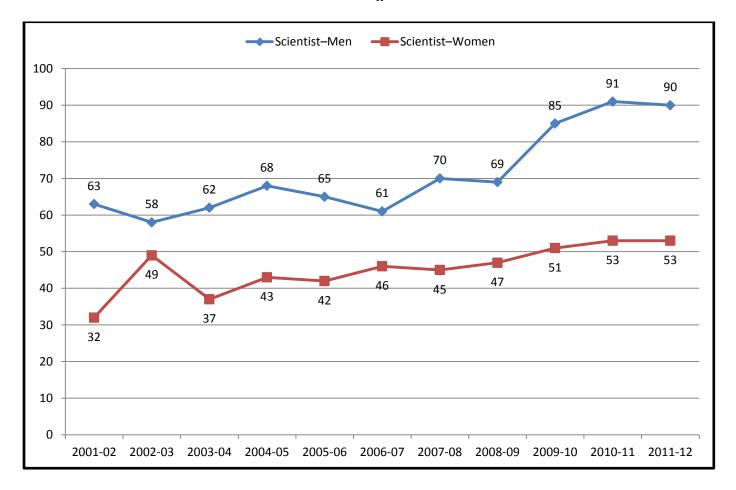
A closer look: Tenure track faculty



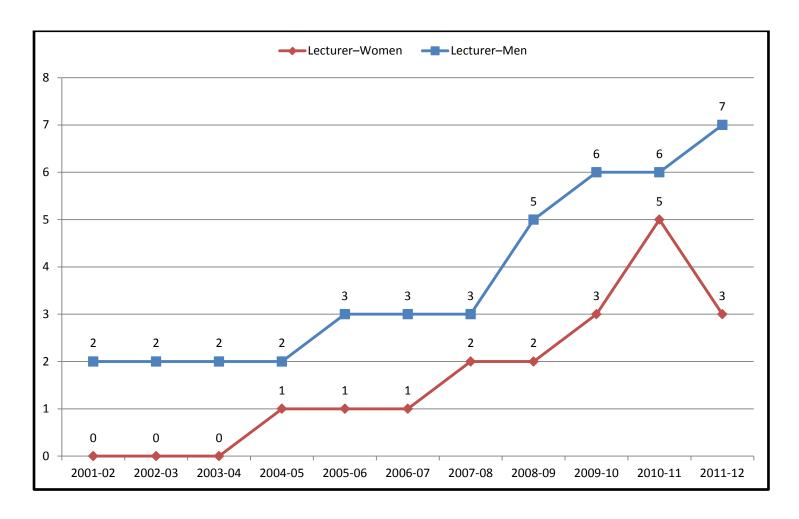
A closer look: Clinical track faculty



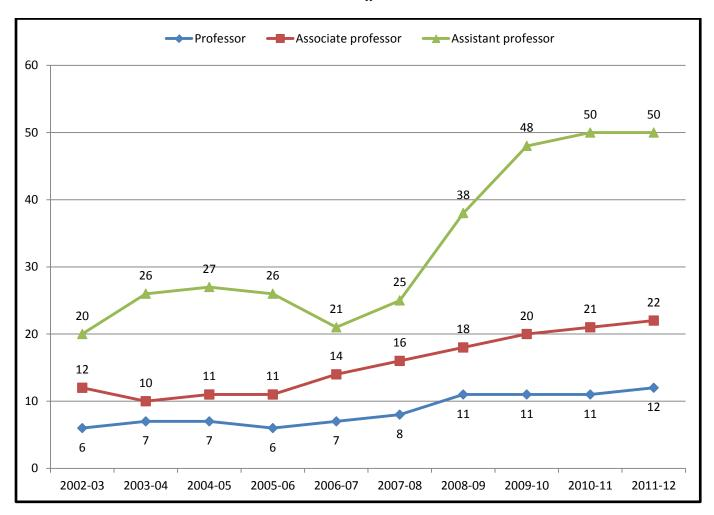
A closer look: Scientist track faculty



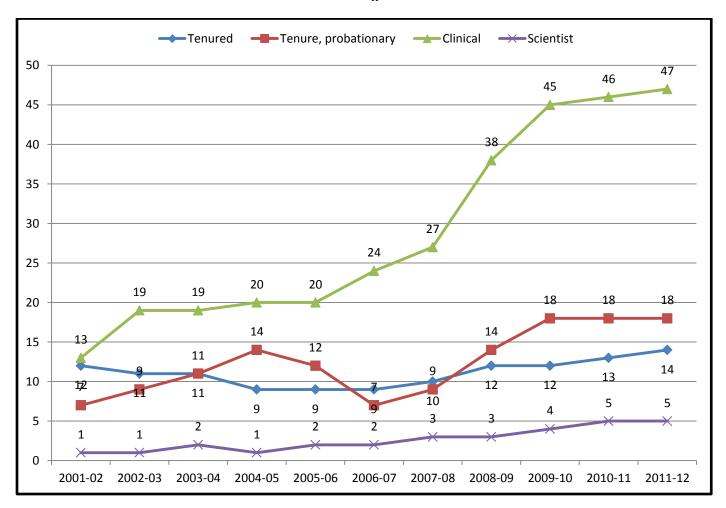
A closer look: Lecturer track faculty



Full-time URM faculty by rank over time



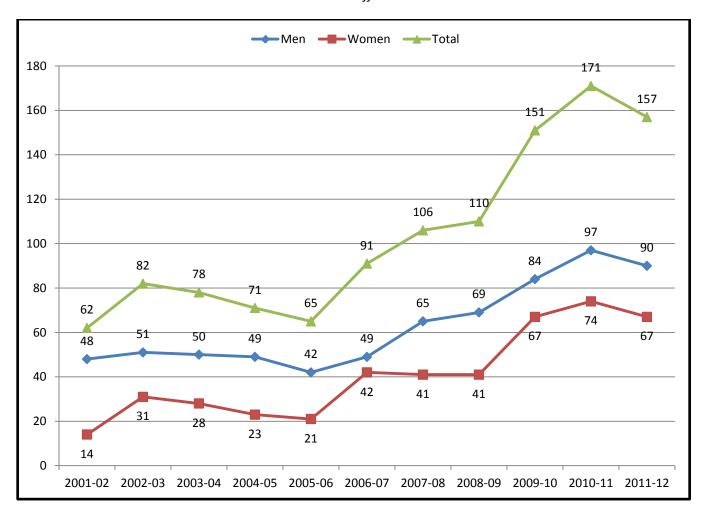
Full-time URM faculty by track over time



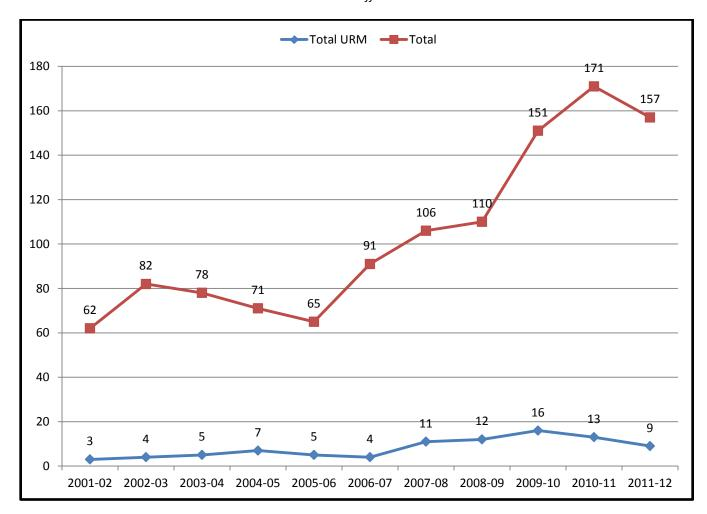
IUSM State of the Faculty Report

Recruitment and Retention

New full-time faculty hired by gender over time

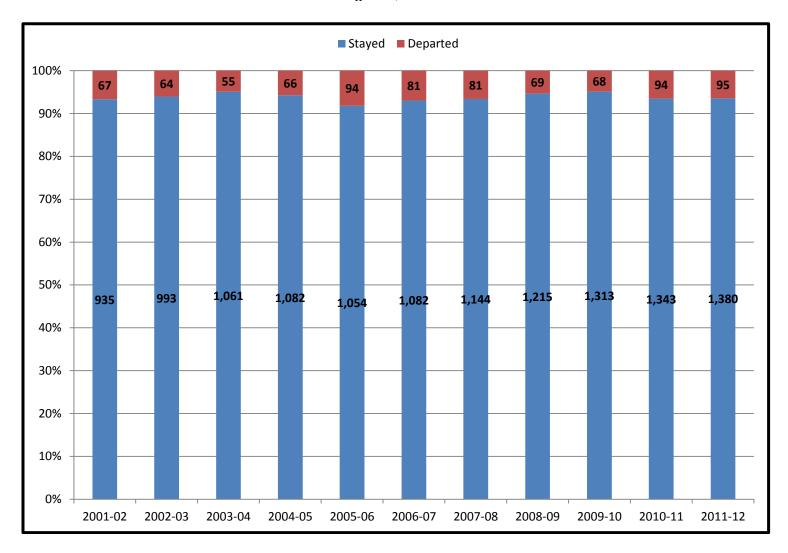


New URM full-time faculty hired over time



Attrition of full-time faculty over time

Excludes affiliates, Includes retirees

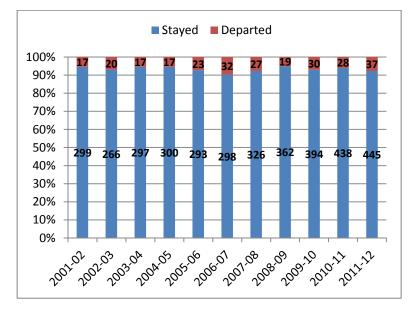


Attrition of full-time men faculty over time

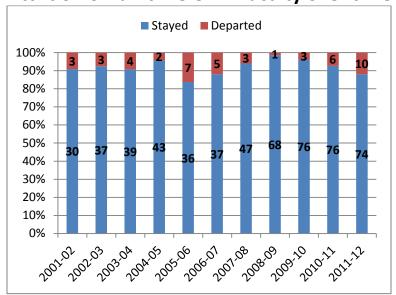
Attrition of full-time women faculty over time

Excludes affiliates, Includes retirees





Attrition of full-time URM faculty over time

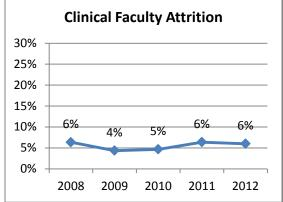


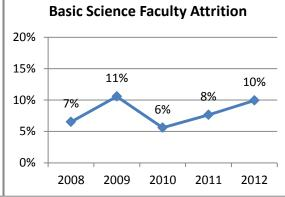
Attrition of full-time faculty by department (Excludes affiliates, includes retirees)

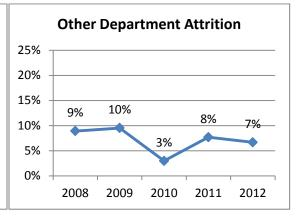
												Dept total aggregated
Department/campus	2001-02	2002-03	2003-04	2004-05	2005-06	2006-07	2007-08	2008-09	2009-10	2010-11	2011-12	over time
Anatomy & Cell Biology	0	1	0	1	2	5	1	2	1	1	1	15
Anesthesia	2	5	1	5	3	5	4	0	3	2	3	33
Biochemistry & Molecular Biology	0	1	1	1	4	1	3	6	1	2	4	24
Biostatistics	0	0	0	0	0	0	0	0	0	0	1	1
Cellular & Integrative Physiology	1	2	2	1	5	1	1	2	0	1	1	17
Dean, Medicine	3	0	0	1	0	1	1	2	0	0	0	8
Dermatology	0	0	0	4	0	0	2	1	0	0	0	7
Emergency Medicine	0	0	3	0	1	1	2	3	1	5	2	18
Family Medicine	0	0	3	1	2	4	1	1	1	1	3	17
IUSM Evansville	0	0	0	1	0	0	1	0	0	2	3	7
IUSM Fort Wayne	0	0	0	0	1	0	1	0	0	0	0	2
IUSM Lafayette	0	0	0	0	0	0	0	0	0	0	0	0
IUSM Muncie	0	0	0	1	0	0	0	0	0	0	0	1
IUSM Northwest	0	1	1	2	2	0	0	0	0	1	0	7
IUSM South Bend	1	1	0	0	0	2	1	0	0	1	1	7
IUSM Terre Haute	0	1	0	0	0	0	0	1	1	0	0	3
Ruth Lilly Medical Library	1	0	0	0	0	0	1	2	0	2	1	7
Laboratory Animal Resource Center	0	0	2	0	1	0	0	1	0	0	0	4
Medical & Molecular Genetics	0	0	1	1	1	1	1	3	1	3	0	12
Medical Sciences Program	0	1	0	0	2	1	4	1	1	0	1	11
Medicine	18	17	14	16	16	22	19	8	16	14	13	173
Microbiology & Immunology	2	0	3	1	2	4	1	1	3	4	6	27
Neurological Surgery	0	0	0	0	1	2	1	0	0	0	0	4
Neurology	1	3	2	2	1	4	2	4	2	0	4	25
Obstetrics & Gynecology	3	1	0	1	7	1	2	3	4	5	3	30
Ophthalmology	0	0	0	1	0	1	1	4	3	1	0	11
Orthopedic Surgery	3	0	2	2	8	1	2	0	1	1	2	22
Otolaryngology, Head & Neck Surgery		1	2	1	3	0	1	1	0	3	1	13
Pathology & Lab Medicine	5	1	5	5	2	5	5	4	1	7	3	43
Pediatrics	6	5	5	2	8	3	8	6	11	15	14	83
Pharmacology & Toxicology	0	2	0	1	1	4	2	1	2	0	2	15
Physical Medicine & Rehabilitation	0	1	0	0	0	2	0	1	0	1	1	6
Psychiatry	3	4	1	2	2	0	5	2	3	5	3	30
Public Health	0	0	0	0	2	1	0	1	1	2	1	8
Radiation Oncology	1	0	0	2	2	3	2	2	2	1	6	21
Radiology	9	10	3	8	8	0	4	2	2	5	6	57
Surgery	3	2	2	2	4	5	2	4	3	8	8	43
Urology	1	1	0	1	3	1	0	0	0	1	1	9
Total departures per year	67	64	55	66	94	81	81	69	68	94	95	834

Attrition of full-time faculty by type of department

Excludes affiliates, Includes retirees

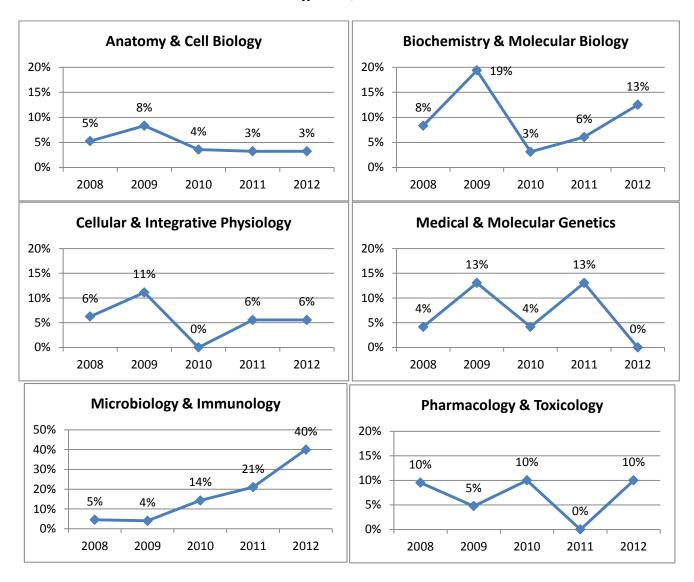




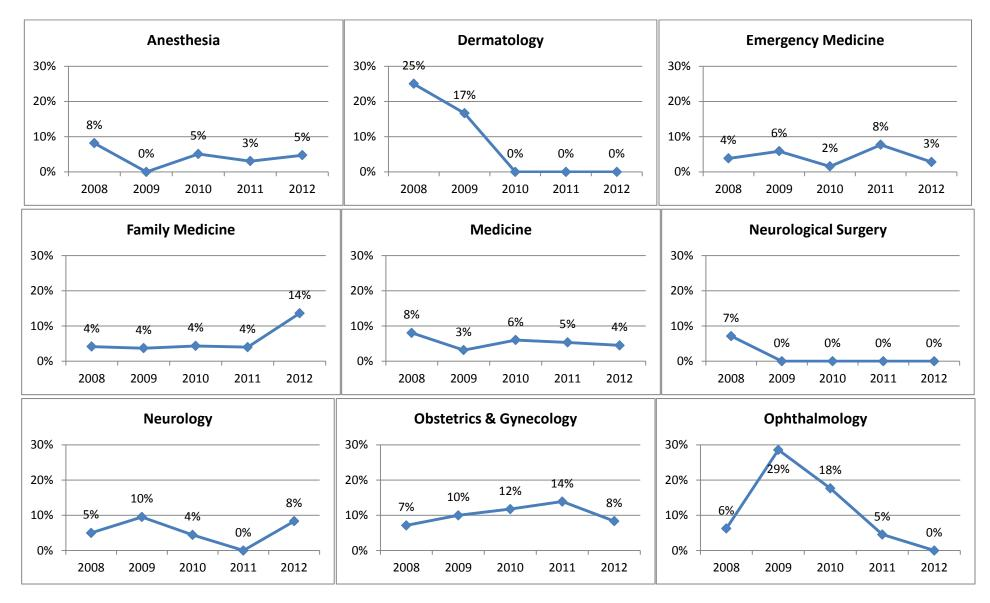


Attrition of full-time faculty, basic science departments

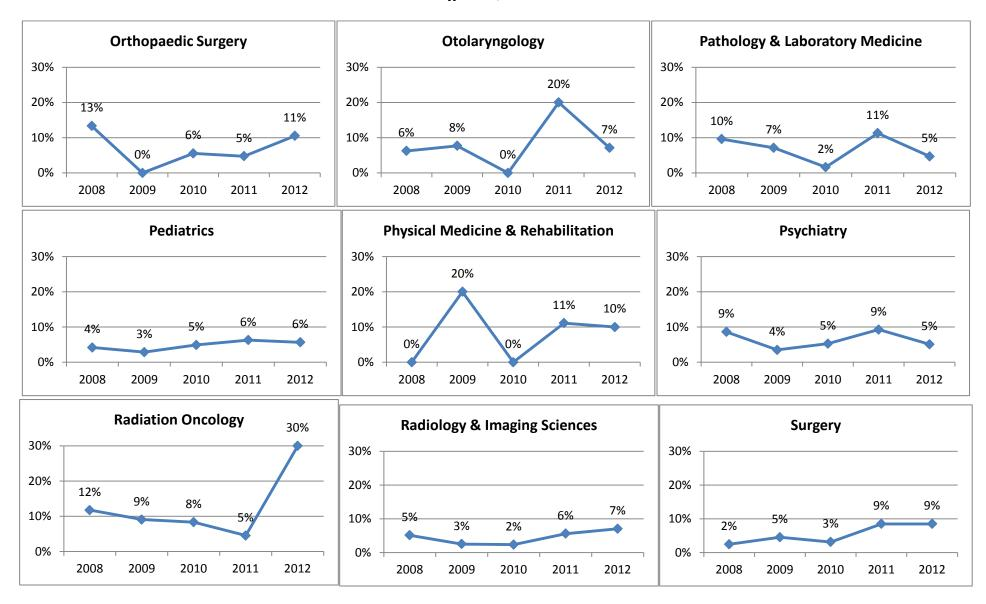
Excludes affiliates, Includes retirees



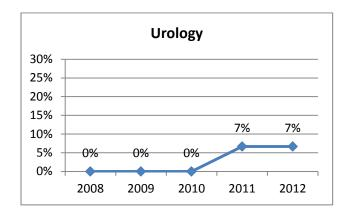
Attrition of full-time faculty, clinical departments



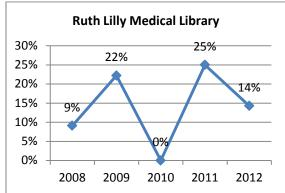
Attrition of full-time faculty, clinical departments (continued)

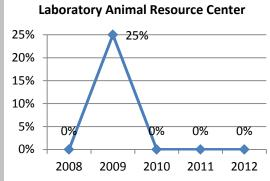


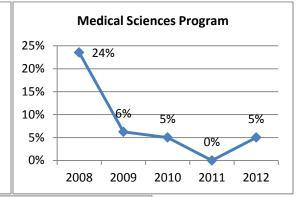
Attrition of full-time faculty, clinical departments (continued)

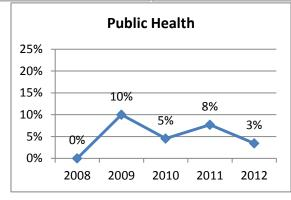


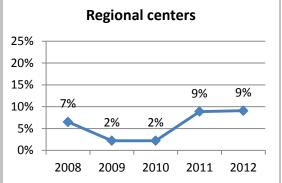
Attrition of full-time faculty, other departments



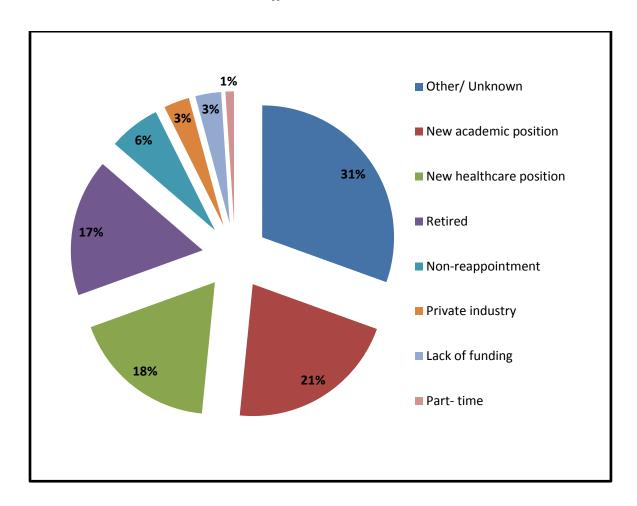








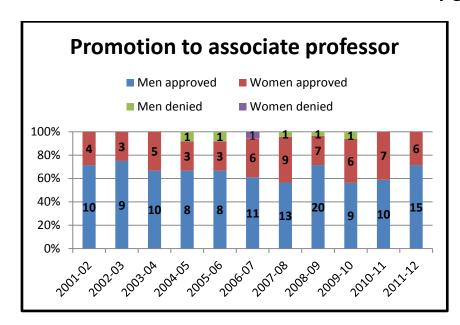
Reasons for attrition of full-time faculty

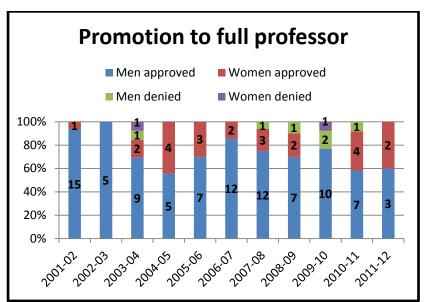


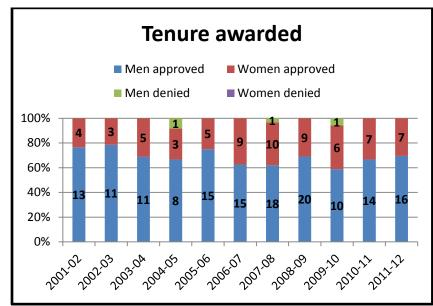
IUSM State of the Faculty Report

Promotion and Tenure

Promotion and tenure rates by gender over time: Tenure track

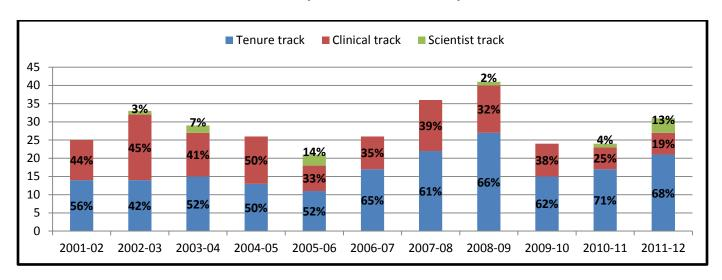




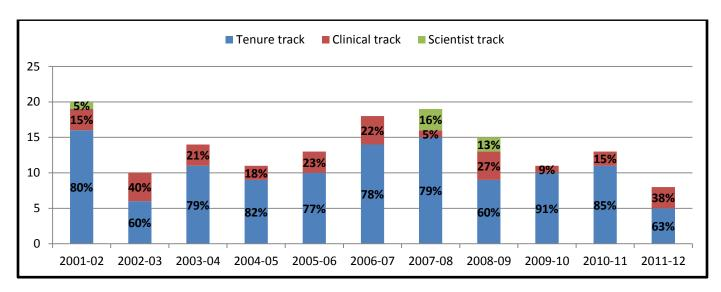


Promotions by track over time

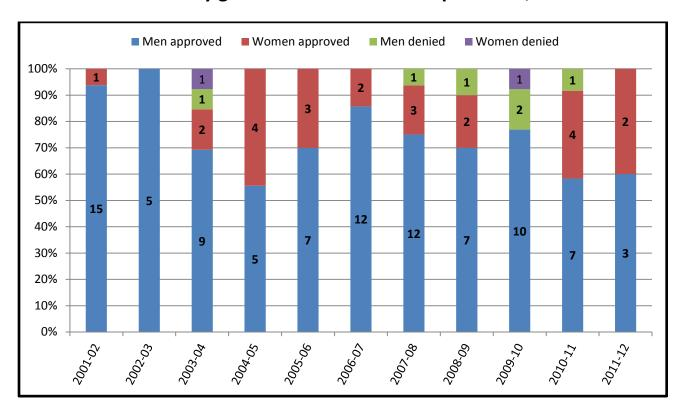
From assistant professor to associate professor



From associate professor to full professor

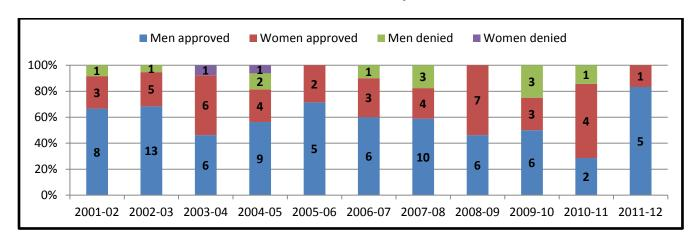


Promotion rates by gender over time: To full professor, tenure track

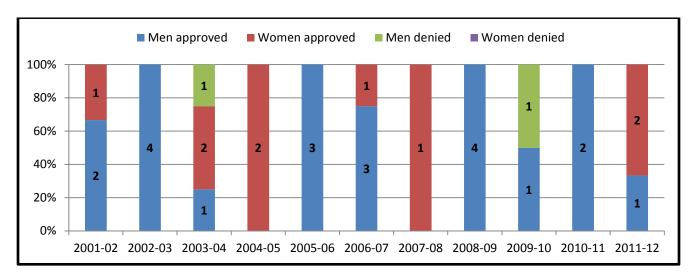


Promotion rates by gender over time: Clinical track

Promotions to associate professor



Promotions to full professor



Promotion rates by gender over time: Research/scientist track

To associate scientist

	2001-02	2002-03	2003-04	2004-05	2005-06	2006-07	2007-08	2008-09	2009-10	2010-11	2011-12
Men approved		1	2		1		2			1	3
Women approved					1						1
Men denied											
Women denied											

To senior scientist

	2001-02	2002-03	2003-04	2004-05	2005-06	2006-07	2007-08	2008-09	2009-10	2010-11	2011-12
Men approved								1			
Women approved	1						1	1			
Men denied											
Women denied											

Promotion of URM faculty over time

To associate professor

	2001-02	2002-03	2003-04	2004-05	2005-06	2006-07	2007-08	2008-09	2009-10	2010-11	2011-12
URM faculty approved	1		2		1	1	2		2		
URM faculty denied				1					2		

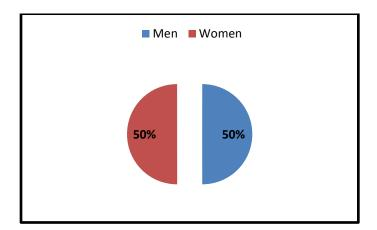
To full professor

	2001-02	2002-03	2003-04	2004-05	2005-06	2006-07	2007-08	2008-09	2009-10	2010-11	2011-12
URM faculty approved		1	1		1	1		1			
URM faculty denied			1								

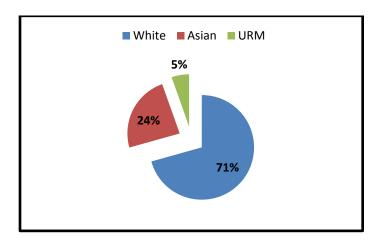
Tenure extension requests aggregated over time since 1992

N of requests = 92

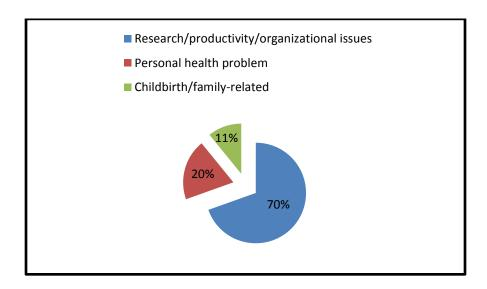
By gender



By race/ethnicity



By rationale

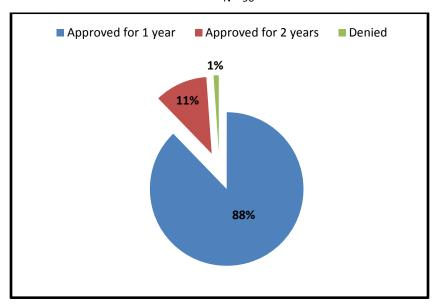


Tenure extension requests aggregated over time since 1992

N of requests = 92 (includes requests made twice)

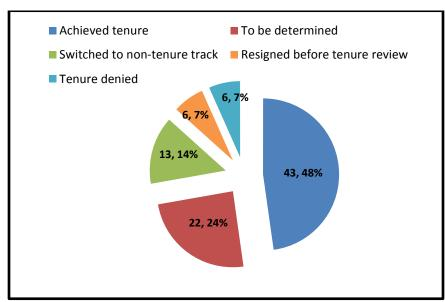
Approvals and denials

N = 90



Ultimate disposition

N = 79



Contributors

Mary E. Dankoski, PhD

Associate Dean, Office of Faculty Affairs and Professional Development

Krista Hoffmann-Longtin, MA

Director of Programs and Evaluation, Office of Faculty Affairs and Professional Development

Lynn H. Wakefield, BS

Assistant Director, Office of Academic Administration

Megan M. Palmer, PhD

Assistant Dean, Office of Faculty Affairs and Professional Development

Randy R. Brutkiewicz, PhD

Assistant Dean, Office of Faculty Affairs and Professional Development

Emily Walvoord, MD

Assistant Dean, Office of Faculty Affairs and Professional Development

Stephen P. Bogdewic, PhD

Executive Associate Dean for Faculty Affairs and Professional Development

Eunkyoung Park, PhD

Research Associate, Center for Postsecondary Research, Indiana University School of Education

Mary Ziskin, PhD

Senior Associate Director, Center for Postsecondary Research, Indiana University School of Education