Herron School of Art & Design 2014-2015 Community Engagement Report

Indiana University-Purdue University Indianapolis Office of Community Engagement



Table of Contents

About this Report	5
Table 1.1 Community-Based Learning Courses	
Figure 1.1 Trends in Community-Based Learning Courses	
Figure 1.2 Number of Community-Based Learning Courses by School	
Figure 1.3 Number of Students Participating in Community-Based Learning Courses by School	
Service-Based Scholarships – Sam H. Jones Community Service Scholars	
Figure 1.4 Number of Students Receiving Sam H. Jones Community Service Scholarships by School	
Figure 1.5 Amount of Sam H. Jones Community Service Scholarships by School	8
Herron School of Art and Design Sam H. Jones Community Service Scholarship Recipients	8
Figure 1.6 Trends in Amount of SHJ Funding	8
William M. Plater Civic Engagement Medallion	9
Top 100 Honorees	9
Faculty and Staff Development and Success	
Table 1.2 Faculty Work Supported by SLA Scholarship Program	10
Table 1.3 Herron School of Art & Design Faculty Development Fund Recipients	11
Herron School of Art and Design Community-Based Learning Courses	11
Alumni Success	
Table 1.5 Alumni Board Meetings	12
Student Organization for Alumni Relations (SOAR)	12
Engaged Economic and Community Development	
Table 1.6 Frequently Cited Community Partners	13
Appendix AAppendix B	



About this Report

This report is intended to provide information regarding the type and level of community engagement of the Herron School of Art and Design students, faculty, staff, and alumni during the academic year 2014-15 as well as how participation has changed over time. Schools are encouraged to use the information for reports, program review, grant applications, and support for research and scholarship.

Data in this report have been collected from several sources:

- Campus-wide Community-Based Learning Inventory (CBLI)
- Indiana University Office of Engagement
- IUPUI Institutional Research and Decision Support
- IUPUI Office of Alumni Relations
- IUPUI Office for Community Engagement
- IUPUI Office of Student Involvement
- IUPUI Office for Undergraduate Success

The 2015 School Engagement Reports were developed specifically to illustrate what we know is happening within your unit. However, it is only a starting point for a larger conversation about opportunities for engagement in the future. We look forward to assisting you to capture these data for internal and external reporting purposes and to identify campus and school priorities, partnerships, and opportunities for growth. Please contact Kristin Norris, Director of Assessment (norriske@iupui.edu), if you have any questions.

Student Learning and Success

At IUPUI, students have many opportunities to take part in curricular and co-curricular community-based engagement opportunities such as service learning courses, internships, community-based research, service-based scholarship programs, alternative break trips, field study, volunteerism, and community work study. Research shows that participating in service during college is a predictor of future behaviors such as attending graduate school, earning higher degrees, donating money to one's alma mater, socializing with different racial/ethnic groups, and participating in volunteer/community service work after college¹. IUPUI provides resources to assist students in preparing for, accessing, and succeeding through community engagement.

Community-Based Learning Courses

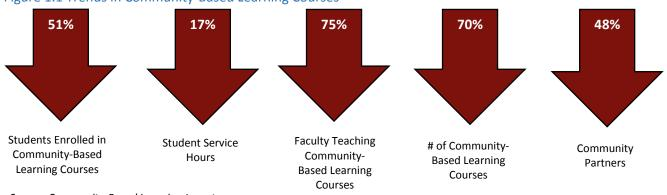
Table 1.1 includes data regarding community-based learning courses the Herron School of Art & Design offered during the 2014-2015 academic year, as well as the previous three years. Figure 1.1 illustrates the trend of these numbers compared to the prior academic year.

Table 1.1 Community-Based Learning Courses

Academic Year	Student Participation	Service Hours	Instructors	Course Sections	Community Partners
2011-12	46	930	2	4	2
2012-13	55	1,130	3	7	5
2013-14	70	689	4	10	21
2014-15	34	569	1	3	11

Source: Community-Based Learning Inventory.

Figure 1.1 Trends in Community-Based Learning Courses



Source: Community-Based Learning Inventory.

¹ Astin, A.W., Sax, L. J., & Avalos, J. (1999). Long-term effects of volunteerism during the undergraduate years. *The Review of Higher Education*, 22(2), 187-202.



5

Figures 1.2 and 1.3 illustrate how your school compares to other schools across campus. The OCE is interested in discussing these trends, additional sources of information, and opportunities for growth.

90 78 80 70 62 58 50 40 30 23 22 18 20 13 11 10 10 10 BUS DENT EDUC ENGT HERR INFO LAW LIBA MED NURS PBHL PETM PHST SCI SHRS SPEA SWK UCOL Schools

Figure 1.2 Number of Community-Based Learning Courses by School (N = 561)

Source: Community-Based Learning Inventory.

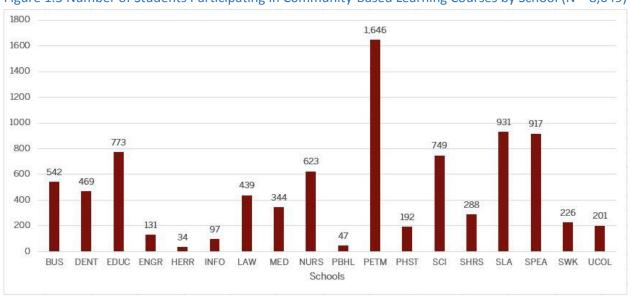


Figure 1.3 Number of Students Participating in Community-Based Learning Courses by School (N = 8,649)

Source: Community-Based Learning Inventory. NOTE: Number of students does not represent unique individuals.

Service-Based Scholarships – Sam H. Jones Community Service Scholars

The Center for Service & Learning (CSL), a unit within the Office of Community Engagement, engages students, faculty, staff, and community members in educationally meaningful service to promote learning and development, to advance best practice and research, and to further community goals and the civic engagement mission of the campus. CSL also provides support to students for community-engaged research and hosts the Sam H. Jones (SHJ) Community Service Scholarship program, which recognizes student service as a form of merit. SHJ funds are made available to incoming, transfer, graduate, and professional students and offer opportunities for community engagement through courses, projects, and programs. Figures 1.4 and 1.5 include the number of students and the amount of funding by school.

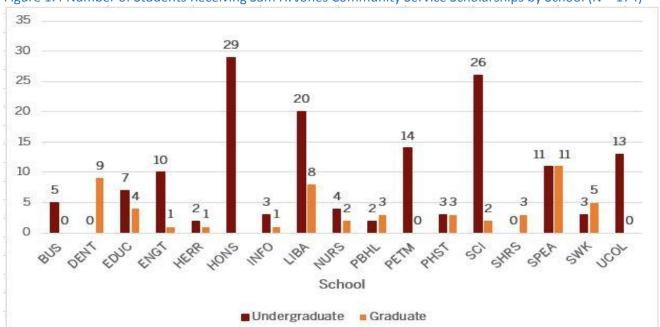


Figure 1.4 Number of Students Receiving Sam H. Jones Community Service Scholarships by School (N = 174)

Source: Center for Service & Learning. NOTE: Students may be enrolled in more than one program/school and their dual enrollment is represented here.



Figure 1.5 Amount of Sam H. Jones Community Service Scholarships by School

Source: Center for Service & Learning. NOTE: Students may be enrolled in more than one program/school and their dual enrollment is represented here.

Herron School of Art and Design Sam H. Jones Community Service Scholarship Recipients

In 2014-2015, **3 students enrolled in the Herron School of Art and Design received a Sam H. Jones Scholarship, for a total of \$17,985 in scholarships** to support community engagement and their civic learning. See Appendix A for a list of students who received Sam H. Jones Scholarships, as well as the type of scholarship, amount awarded, and their mentor, if applicable.

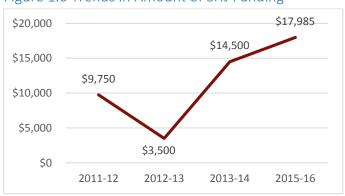


Figure 1.6 Trends in Amount of SHJ Funding

Source: Center for Service & Learning.

William M. Plater Civic Engagement Medallion

The <u>William M. Plater Civic Engagement Medallion</u> honors graduates who demonstrate exemplary commitment to their communities during their time at IUPUI and have exhibited personal development, intellectual growth, and positive community impact as a result of their civic engagement experiences. Recipients are expected to have engaged in a variety of activities demonstrating depth and diversity of commitment in serving their communities. 58 students were awarded the Plater Civic Engagement Medallion for the 2014-2015 academic year.

One Herron School of Art & Design student was awarded the William M. Plater Civic Engagement Medallion:

Clara Moore, Fine Arts Major with Latino Studies Certificate (SLA)

Top 100 Honorees

The IUPUI Office of Alumni Relations, a unit within the Office of Community Engagement, works with the Indianapolis Alumni Council and the Student Organization for Alumni Relations (SOAR) to coordinate, select, and recognize the campus's Top 100 juniors and seniors. Students are recognized for scholastic achievement, extracurricular activities on campus, and community service. More than 1,400 nominations were received for this prestigious award.

Two students from the Herron School of Art & Design were honored as IUPUI's 2014 Top 100:

- Lauren Fuchs-Saunders, Art Education
- Michelle Kwolek, Visual Communication Design



Faculty and Staff Development and Success

The Office of Community Engagement, along with several other units on campus, support the campus in attracting and retaining the highest quality faculty, staff, and students by building a culture of engagement. Centers and initiatives within OCE provide resources aimed at developing and enhancing community-engaged practices that foster mutually-beneficial campus-community partnerships. Additionally, the Center for Service Learning (CSL) offers a broad range of faculty-development programs, workshops, and funding to strengthen community-engaged teaching, research, and assessment, such as the Service Learning Assistant (SLA) program and the Public Scholarship Faculty Learning Community. The following section includes information on faculty and staff engagement in your unit.

Service Learning Assistant Scholarship Program

As part of the Sam H. Jones Community Service Scholarship Program, Service Learning Assistant (SLA) Scholarships funds are intended to support faculty and staff work that enables them to manage the increased time commitment, logistics, and relationship building required of projects and initiatives conducted in and with communities under the domain of community-engaged scholarship. It is expected that such support will enhance faculty/staff community-engaged scholarly practice, provide high-quality student mentoring opportunities, and build capacity for sustainable, mutually beneficial community-campus partnerships.

Faculty from Herron School of Art and Design received \$6,000 in SLA funding last year (see Table 1.2) and two faculty members were supported through other faculty development funding (see Table 1.3).

Table 1.2 Faculty Work Supported by SLA Scholarship Program

Faculty Name	Department	Award Amount	Award Type				Mentee,
			Teaching	Research	Service	Capacity Building	Student (School)
Youngbok Hong	Visual Communication	\$6,000		х			H. Anne Weiss (EDUC)
TOTAL	·	\$6,000					

Source: Center for Service & Learning.

The Center for Service & Learning appreciates **Youngbok Hong** and **Elee Wood** for participating in the <u>Public Scholarship Faculty Learning</u> <u>Community</u>, the goal of which is to establish interdisciplinary faculty support networks to define and identify resources on public scholarship for IUPLII



Table 1.3 Herron School of Art & Design Faculty Development Fund Recipients

Faculty/Staff	Award Amount	Av	vard Type
Faculty/Stail	Awaru Amount	Leadership Development	Conference Presentation / Dissemination
Pamela Napier	\$300		
Youngbok Hong	\$750	Х	
TOTAL	\$1,050		

Source: Center for Service & Learning.

Herron School of Art and Design Community-Based Learning Courses

Appendix B includes the community-based learning courses the Herron School of Art and Design offered during the 2014-2015 academic year, as well as the instructor's name and primary instructional role, number of students who participated in community-based learning, and the number of community partners engaged.

The Herron School of Art & Design had 1 faculty member teach 3 courses in which 34 students contributed 569 hours of service.

Alumni Success

When students are involved and engaged during college, they have a stronger sense of belonging to the campus that fosters loyalty, pride, and community involvement². IUPUI, OCE, and the IUPUI Office of Alumni Relations recognize the importance of sustained involvement and opportunities for IUPUI alumni to stay connected and engaged through a variety of annual activities such as the IUPUI Alumni Leadership Dinner, Holiday Night, and the IUPUI Regatta. Participation in these events continues to remain positive and further demonstrates that IUPUI alumni have a sense of belonging and pride in their schools and the campus.

During the 2015 academic year, staff from the Office of Alumni Relations worked with 12 schools to host 87 events in which 17,763 alumni participated. Table 1.4 and 1.5 highlight these numbers specifically for the Herron School of Art and Design. These events and service on boards showcase collaboration and pride for IUPUI as students, faculty, staff, alumni, and the community come together. The OCE is interested in partnering with your school and gathering data that would be useful to understanding the impact of alumni related to community engagement.

² Astin, A.W., Sax, L. J., & Avalos, J. (1999). Long-term effects of volunteerism during the undergraduate years. *The Review of Higher Education*, 22(2), 187-202.



Table 1.4 Alumni Events

School	Events	Attendance
DENT	16	1,515
ENGR	2	176
HERR	4	246
SHRS	5	726
LAW	12	782
NURS	6	203
PETM	2	305
PBHL	3	194
SWRK	13	630
SPEA	3	119
SCI	4	145

 $Source: {\it IUPUI Office of Alumni Relations}.$

Table 1.5 Alumni Board Meetings

School	Board Meetings	Attendance
DENT	11	250
ENGR	2	74
HERR	1	21
SHRS	2	44
LAW	4	137
NURS	4	54
PETM	4	82
PBHL	3	42
SWRK	4	120
SPEA	1	17
SCI	3	72

Source: IUPUI Office of Alumni Relations.

Student Organization for Alumni Relations (SOAR)

The Student Organization for Alumni Relations (SOAR) works to increase student awareness of IUPUI alumni activities and programs. As the official IUPUI Student Ambassadors, SOAR students are dedicated to strengthening the bond between current students and alumni. The Herron School of Art and Design had one student serve on SOAR.

Engaged Economic and Community Development

In 2014-2015, faculty surveyed for the Community Based Learning Inventory (CBLI) cited 486 different partners in the Community-Based Learning Inventory, a 10% increase from last year. While these numbers are impressive, OCE's goal is to understand the impact that such partnerships have on the community. Future reports will illustrate the many ways community organizations are partnering with IUPUI through curricular and co-curricular programs, research, outreach, and scholarship. The OCE is able to assist with identifying partners as well as faculty from other disciplines who are partnering with the same organizations.

Figure 1.7 identifies the type of community partners (e.g., education, government, non-profit, for-profit) and Table 1.6 illustrates the most frequently cited community partners from within the Herron School of Art and Design. Please contact our office if you are interested in knowing how others at IUPUI are working with these partners.

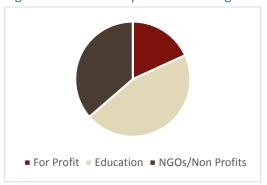


Figure 1.7 Community-Based Learning Courses Partners Status (N=11)

Source: Community-Based Learning Inventory.

Table 1.6 Frequently Cited Community Partners

Most Frequently Cited Community Partners	Citations
Calvin Fletcher's	1
Flight1	1
Forest Manor Multi-Service Center	1
IUPUI Campus Center Cafeteria	1
IUPUI Campus Center Game Room	1
IUPUI Campus Housing: Ball Hall	1
IUPUI Shuttle Transportation Services	1
NINE13	1
The Melody Inn	1
The Platform at City Market	1
Various IUPUI students, faculty, & staff	1

Source: Community-Based Learning Inventory.



Appendix A

Herron School of Art and Design Sam H. Jones Scholarship Recipients

Student Name	SHJ Scholarship Type	Total Amount Awarded	Faculty/Staff Mentor (if applicable)
Skye Leasure	Community Service Leader	\$4,000	
Courtney Williamson	CSL Service Associate (GA's)	\$12,485	
Danielle Kane	Service Learning Assistant	\$1,500	Hong
TOTAL		\$17,985	

Source: Center for Service & Learning.

Appendix B

Herron School of Art & Design Community-Based Learning Courses

Subject	Course	Faculty Last Name	Primary Instructional Role	# of students that participated in community-based learning	Total service hours for course	# of community partners for course
HER	410		Tenure- Track/Tenured	19	323	7
HER	320	Napier		12	216	3
HER	680			3	30	1
TOTAL				34	569	

Source: Community-Based Learning Inventory.