

The State of the School IU School of Liberal Arts at IUPUI

Robert W. White September 29, 2006

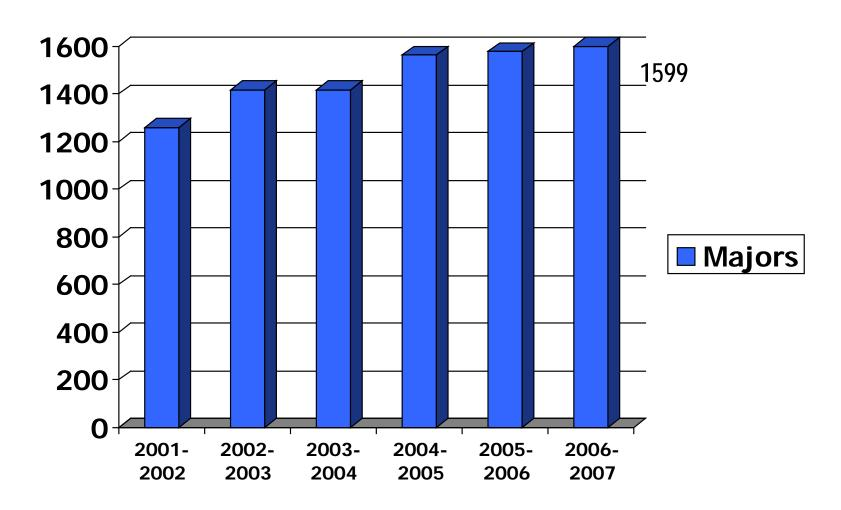
Liberal Arts Faculty Fall 2006*

	Tenure-Line			Lecturers		
	Assistant	Associate	Full	Lecturers	Senior	Total
Total	25	66	47	49	13	200
Male	11	40	33	22	2	108
Female	14	26	14	27	11	92
Under- represented Minorities	7	9	2	4	2	24

Excludes faculty with full-time administrative appointments outside the School.

^{*}Unofficial data

Liberal Arts Undergraduate Students *



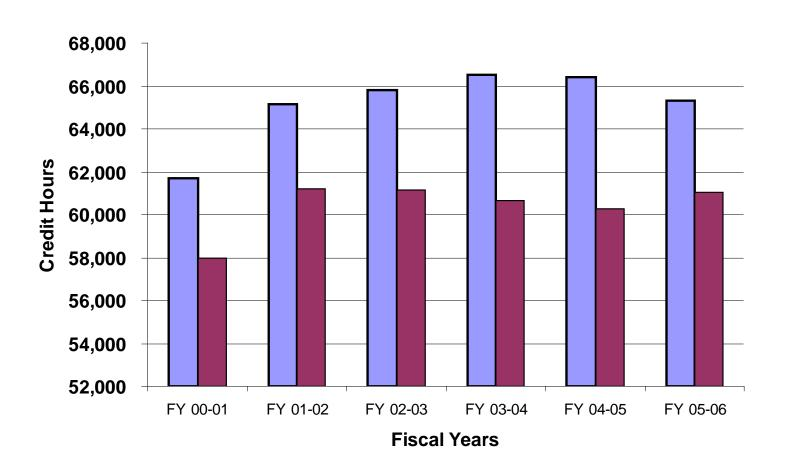
^{*} At fall census

Liberal Arts Undergraduates by Department Fall 2006 *

Department Majors		Department	Majors
Political Science	343	Economics	45
Communication Studies	267	Geography	39
English	257	Individualized Major	27
History	157	ASL/English Interpreting	22
World Languages	137	Religious Studies	22
Anthropology	115	Associate of Arts	15
Sociology	103		
Philosophy	50		
		Total	1599

^{*} At census/unofficial figures; includes certificate programs.

Liberal Arts Credit Hour Enrollments



Student Characteristics, Fall 2006*

	In-State	Out of State	<u>Total</u>
Total Number of Students 1816		80	1896
Undergraduate	1570	29	1599
Graduate	246	51	297

Average age of all students 27

Of Undergraduate Students: 57% are 24 years old or less

Of Undergraduate Students: 62% are female

52% of our majors have taken all of their hours at IUPUI/IU

^{*}Unofficial Data

Undergraduate Student Characteristics, Fall 2006*

Native American .5%

Asian 2%

African American 12%

Hispanic 3%

International 1%

White 79%

Unspecified 2%

Graduate Students

	2000-2001	2001-2002	2002- 2003	2003- 2004	2004- 2005	2005- 2006
Enrolled in Fall	92	114	146	192	268	354
Students Admitted	40	90	78	106	118	137
Average GPA	3.51	3.36	3.46	3.30	3.51	3.48
Average GRE	V: 565 Q: 607	V: 557 Q: 590	V: 547 Q: 587	V: 545 Q: 596 W: 5.15	V: 532 Q: 558 W: 4.69	V: 538 Q: 587 W: 4.73

Grant Applications

2005-2006: 101 proposals, 64 funded (\$9,004,411)

2004-2005: 85 proposals, 59 funded (\$11,174,363)

2003-04: 89 proposals, 58 funded (\$11,358,274)

2002-03: 65 proposals, 51 funded (\$4,265,767)

Development (FY2005)

Dollars raised*

\$1,929,170

Number of Donors

1,187

Alumni

505

Friends

572

Corporations

24

Other

86

Highlights
Masarachia estate gift

The State of the Budget

Salary Increases: 2006-07

Overall average salary increase for full-time faculty: 3.22%

Average salary increase for faculty with exclusions: 10.59%

Average salary increase for faculty without exclusions: 2.35%

Professional staff: 2.30%

PA's 2.30%

PAO's 2.30%

Bi-weekly staff: 2.70%

Budgeted Income and Expenditures 2006-2007

PROJECTED INCOME

TUITION & FEES \$29,260,424

STATE APPROPRIATIONS \$ 5,536,845 ICR = \$925,000 - \$185,000 TAX = \$740,000

F/A (ICR \$) \$ 925,000

CAMPUS ASSESSMENT (\$11,490,301) STATE APPROPRIATIONS – ASSESSMENTS = (\$5,953,456)

========

TOTAL \$24,231,968

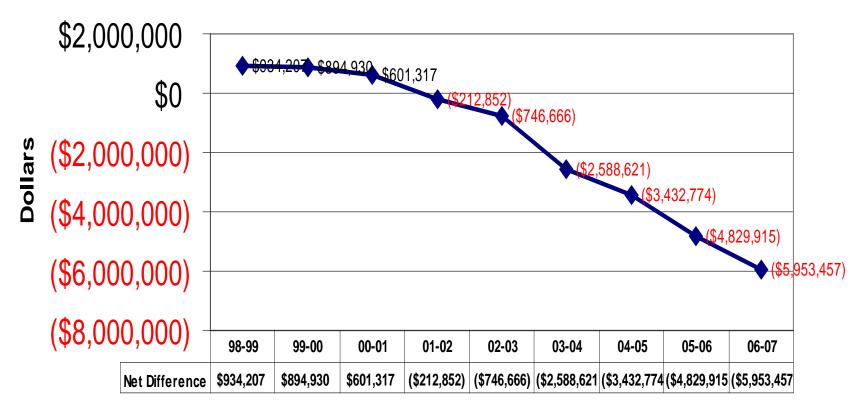
PROJECTED EXPENDITURES ON GENERAL FUNDS

SALARIES & BENEFITS	\$21,083,368
SALARIES & DENEFITS	φ 2 1,003,300
FINANCIAL AID	\$ 430,000
GEN EXPENSES	\$ 1,385,502
TRAVEL	\$ 193,303
CAPITAL	\$ 5,000
RESERVES	\$ 151,796
TRANSFER OF FUNDS	\$ 982,999
	========
TOTAL	MOA 004 000

TOTAL \$24,231,968

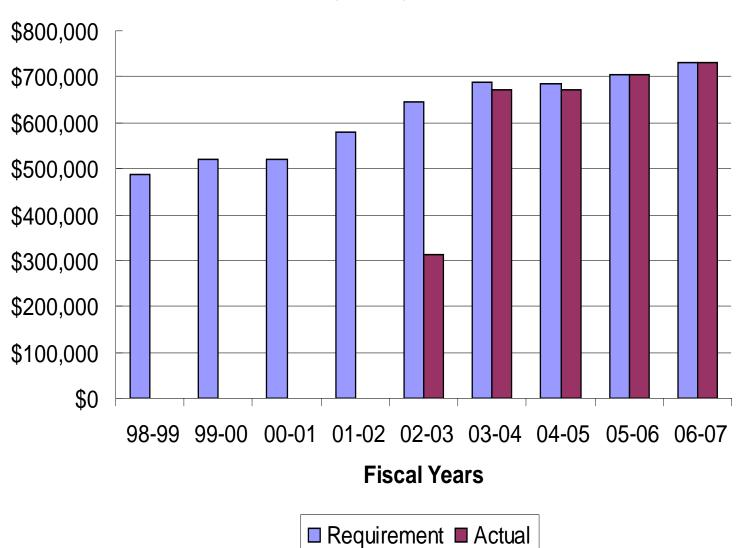
Income – Expenses \$ 0

IU School of Liberal Arts: Appropriations & Assessments By Fiscal Year

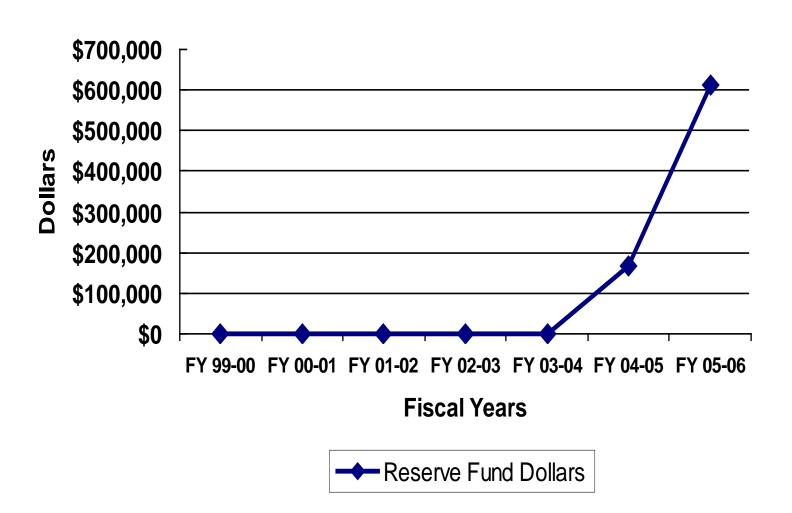


Fiscal Years

IU School of Liberal Arts: Rainy Day Fund



IU School of Liberal Arts: Reserve Fund



New Chairs/Center Directors

Anthropology: Paul Mullins

Economics: Paul Carlin

English: Susanmarie Harrington

History: Bob Barrows

Philosophy: John Tilley

National Council of Public History: John Dichtl

Into the Future

BA in International Studies is approved and underway

Transition of the School of Journalism

Labor Studies

Signature Centers

Internships and the Campus Center

Questions?