Dean's Report on Service Learning

2011-2012



Table of Contents

Service Learning Courses
Trending Information on Service Learning Courses
Trending information on Schools Offering Service Learning Courses
Service Learning Sections by School
Graduate and Undergraduate Sections6
Service Hours
Trending Information on Service Hours7
Service Hours by School7
Service Hours in Dollars by School 8
Service Learning Faculty
Trending Information on Faculty Teaching Service Learning Sections
Number of Faculty by School
Faculty Development Grantees 10
Awards Received by Faculty who taught Service Learning Courses
Student Enrollment
Trending information on Students Enrolled in Service Learning Courses
Student Enrollment in Service Learning Courses by School
Graduate and Undergraduate Statistics 13
Sam H. Jones (SHJ) Community Service Scholars
Recipient Count by School
Scholarship Dollars by School 15
Awards Received by SHJ Scholars
Service Learning Assistant Information
Economic Impact of SLA 19
Community Partners
Trending Information on Community Partners 20
List of Community Partners 20

Service Learning Courses

There was a significant increase (28%) in the number of service learning courses* compared to 2010-2011 academic year.

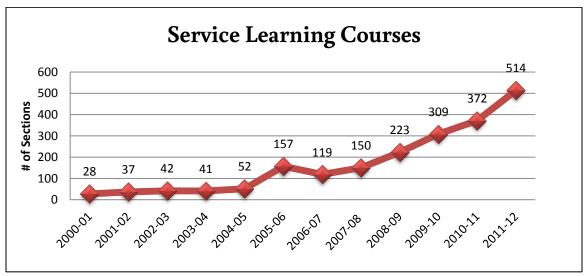


Figure 1.1 illustrates the trend of the number of service learning courses offered at IUPUI.

*The term 'service learning courses' represents a course that contains a service component. Oftentimes, this is a "S" course, but in some cases, the course may have a different R.I.S.E. or Experiential Learning notation according to the registrar's data. For this reason, CSL contacts all faculty teaching a course meeting our initial search criteria to verify whether or not the course should be included in the service learning data set. In addition, if there are multiple sections of a course, each section is counted as a 'course'.



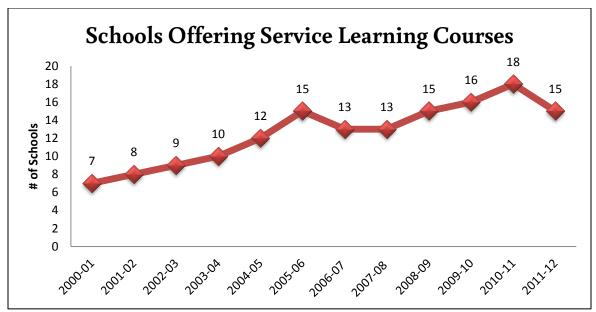


Figure 1.2 portrays the trend of the number of schools offering service learning courses.

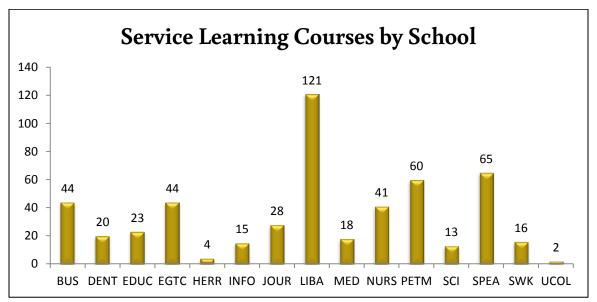


Figure 1.3 depicts the number of service learning courses offered by school. Note: Schools not offering a service learning course according to our search criteria were omitted.

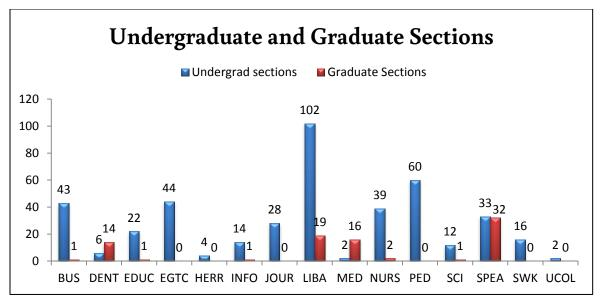


Figure 1.4 illustrates the number of graduate and undergraduate sections provided by each school.

Class level	Count	Enrollment	Service Hours
100	90	2,049	15,855
200	92	2,635	45,026
300	125	2,476	14,879
400	117	1,382	32,734
Grad	88	1,413	72,758
Total	514	9,955	181,252

Table 1.5 illustrates the number of sections, enrollment and service hours for 100, 200, 300, 400, and graduate level courses.

Nearly 35% of all study abroad courses offered at IUPUI have integrated a service component.



Service Hours

The following figures illustrate the number of hours students at IUPUI contributed to the community as part of a course. There was a reported increase of 14% over last year.

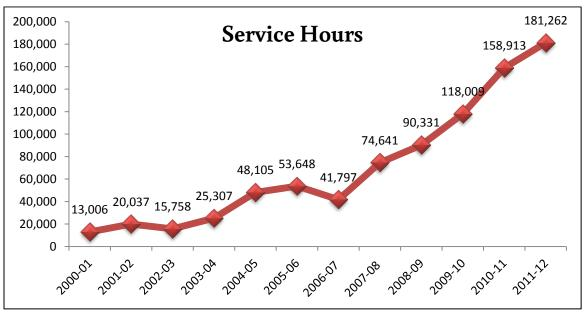


Figure 2.1 illustrates the trend of service hours IUPUI students enrolled in a course contributed to the community from the 2000-2001 academic year to the 2011-2012 academic year.

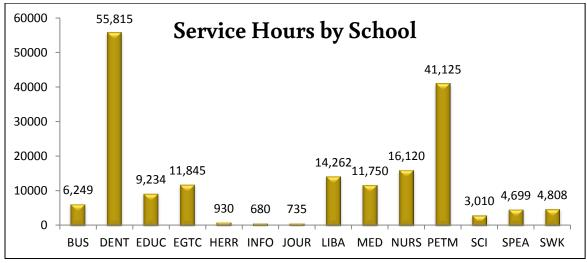


Figure 2.2 illustrates the number of service hours IUPUI students contributed to the community through a service learning course during the 2011-2012 academic year. Exception: University College offers service learning courses, but no service hours were reported and are therefore omitted from the graph.

Service Hours in Dollars

Based on the Independent Sector National Volunteer Rate of \$21.79/hour, IUPUI students enrolled in a course containing a service component contributed an equivalent of approximately **\$3.94 million** to the community.

School	Service Hours in Dollars
Kelley School of Business	\$136,165.71
School of Dentistry	\$1,216,208.85
School of Education	\$201,208.86
Purdue School of Engineering and Technology	\$258,102.55
Herron School of Art and Design	\$20,264.70
School of Informatics	\$14,817.20
School of Journalism	\$16,015.65
School of Liberal Arts	\$310,768.98
School of Medicine	\$256,032.50
School of Nursing	\$351,254.80
School of Physical Education and Tourism Management	\$896,113.75
Purdue School of Science	\$65,587.90
School of Public & Environmental Affairs	\$102,391.21
School of Social Work	\$104,766.32
Total	\$3,949,698.98

Table 2.3 illustrates the economic impact of the service hours contributed by students from each school. Note: Schools not reporting service learning courses were omitted. Exception: University College offers service learning courses, but no service hours were reported and are therefore omitted from the list. Source (www.independentsector.org/volunteer_time).

In 2011-2012, records indicate that an estimated 9,955 students enrolled in a course containing a service component, an increase of 14% compared to the previous year.

Service Learning Faculty

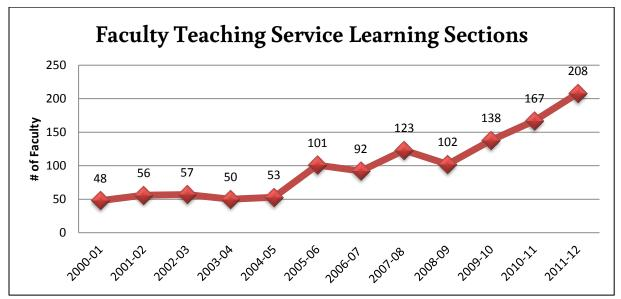


Figure 3.1 illustrates the trend of the number of faculty teaching service learning course.

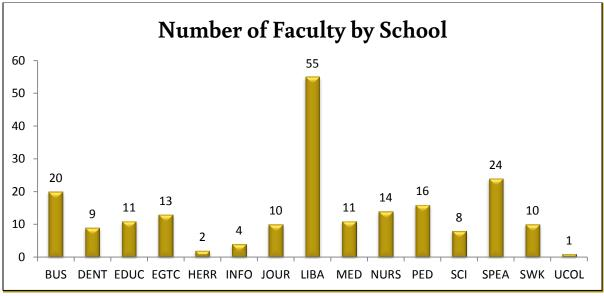


Figure 3.2 illustrates the number of faculty who taught a service learning course by school.

Faculty Development Grantees

School	Faculty	Amount	Grant	
Dentistry	Angeles Martinez	\$5,000	Engaged Department Grant	
Engineering and			Service Learning Course	
Technology	Darrell Nickolson	\$2,500	Development Grant	
Health and				
Rehabilitation			Service Learning Course	
Sciences	Fengyi Kuo	\$2,500	Development Grant	
			Service Learning Course	
	Dina David	\$2,500	Development Grant	
			Service Learning Course	
	J. Meryl Krieger	\$2,500	Development Grant	
			Service Learning Course	
Liberal Arts	Mike Polites	\$2,500	Development Grant	
Liberal Arts			Service Learning Course	
	Philip Scarpino	\$2,500	Development Grant	
			Service Learning Course	
	Rebecca Shrum	\$2,500	Development Grant	
			Service Learning Course	
	Ronald Sandwina	\$2,500	Development Grant	
Physical Education and	1		Service Learning Course	
Tourism Management	Brian Culp	\$2,500	Development Grant	
			Service Learning Course	
Science	Cynthia Williams	\$2,500	Development Grant	
			Service Learning Course	
University College	Regina Turner	\$2,500	Development Grant	
	Total	\$32,500		

Table 3.3 exhibits faculty who received development grants from CSL.

The CSL conducted a total of 193 individual faculty consultations and hosted 34 workshops in areas ranging from service learning research, international service learning, partnerships, assessment, community/civic engagement, ePortfolios, and visual reflection tools.

Service Learning Faculty Earning Campus and Community			
Awards & Recognitions 2011-2012			
	Cynthia L. Stone	The Trustees Teaching Award Recipient	
IU School of Medicine	Roberta A Hibbard	2011 Chancellor's Faculty Award for Excellence in Civic Engagement	
	Shari UpChurch	2011 Nan Bohan Community Engagement Award Recipient	
IU School of Public and Environmental Affairs	Crystal A. Garcia	The Trustees Teaching Award Recipient	
Kelley School of Business	Melinda L. Phillabaum	The Trustees Teaching Award Recipient	
School of Dentistry	Esperanza A. Martinez Mier	The Trustees Teaching Award Recipient	
School of Education	Jacqueline Blackwell	2011 Prestigious External Award Recognition (PEAR) Recipients	
	Elizabeth Goering	The Trustees Teaching Award Recipient	
School of Liberal Arts	Johnny P. Flynn, Sr.	The Trustees Teaching Award Recipient	
	Susan Hyatt	Recognizing External Achievements (REA) Recipients	
School of Nursing	Beverly J. Linde	The Trustees Teaching Award Recipient	
	Susan Moore	Educator of the Year by <i>IndyStar</i>	
School of Physical Education and Tourism	Rachel R. Swinford	The Trustees Teaching Award	
Management School of Science	Robert G. Bringle	Recipient 2011 IUPUI Chancellor's Award for Excellence in Teaching	

Faculty Awards for Teaching and Civic Engagement

Table 3.4 exhibits faculty who taught a service learning course or received funding or support from CSL and have also earned awards and recognitions for their teaching.

Student Enrollment

The number of students enrolled in a service learning course increased by 14% compared to last year.

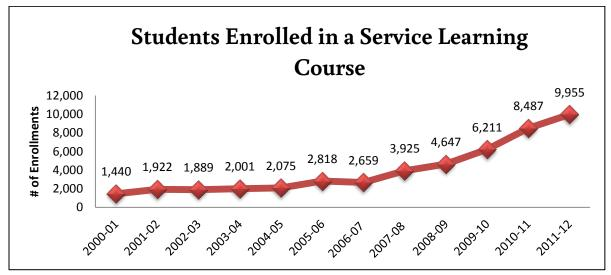


Figure 4.1 highlights the upward trend of students enrolled in a service learning course.

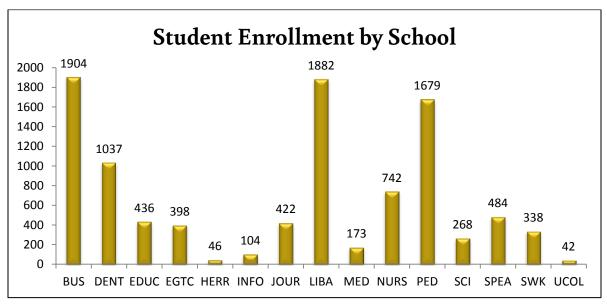
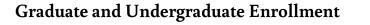


Figure 4.2 depicts students' enrollment in a service learning course by school during the 2011-2012 academic year.



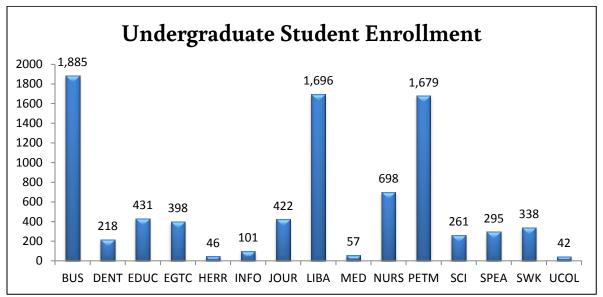


Figure 4.3 shows the number of undergraduate students enrolled, by school, in a service learning course for the 2011-2012 academic year.

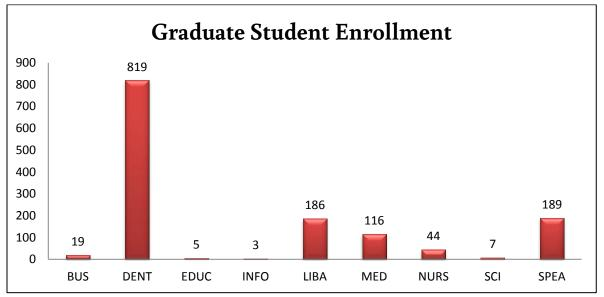


Figure 4.4 shows the number of graduate students enrolled, by school, in a service learning course during the 2011-2012 academic year.

Sam H. Jones Community Service Scholars

The CSL uses *Commitment to Excellence* funds to award scholarships to students for service as a form of merit, and these students are called Sam H. Jones (SHJ) Community Service Scholars. The scholarship program was named after Sam H. Jones, a dedicated public servant, advocate of social change, and Chief Executive Officer of the Indianapolis Urban League for 36 years. There are nine different SHJ scholarship programs offered through CSL.

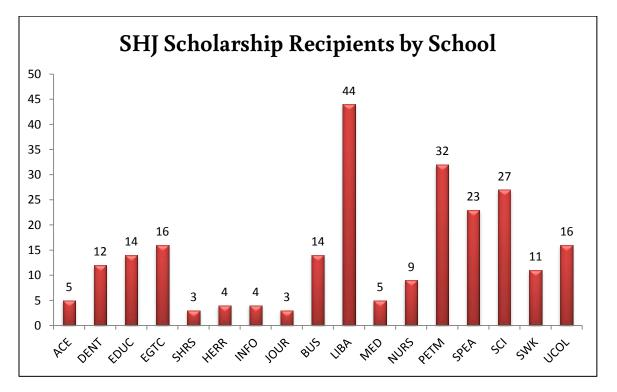


Figure 5.1 indicates the number of scholars and the school in which they were enrolled for the 2011-2012 academic year.



School	SHJ Scholarship Dollar Amounts
Continuing Studies	\$14,250
Herron School of Art and Design	\$9,750
Kelley School of Business	\$39,150
School of Dentistry	\$32,925
School of Education	\$47,668
School of Engineering and Technology	\$26,105
School of Health and Rehabilitation Sciences	\$5,750
School of Informatics	\$11,500
School of Journalism	\$7,850
School of Liberal Arts	\$116,453
School of Medicine	\$14,800
School of Nursing	\$28,000
School of Physical Education and Tourism Management	\$62,025
School of Public and Environmental Affairs	\$92,345
School of Science	\$75,025
School of Social Work	\$27,200
University College	\$48,443
Total	\$659,239
Table 51 exhibits the distribution of scholarship dollars pro	

Table 5.1 exhibits the distribution of scholarship dollars provided by the CSL to students in the SHJ Scholarship programs by school.

IUPUI was recognized on the 2012 President's Higher Education Community Service Honor Roll as an Honor Roll Finalist by the Corporation for National and Community Service. Selection to the Honor Roll constitutes recognition from the highest levels of the federal government for the campus commitment to service and civic engagement.



Sam H. Jones Scholars Receiving Campus and Community Awards & Recognitions 2011-2012			
	Cole Jackson	Amazing Jaguar Award; 2012-2013 USG Treasurer	
IU Kelley School of Business	Daniela Klaz	2012 William M. Plater Civic Engagement Medallion Recipient	
	Renee Hart	2012 William M. Plater Civic Engagement Medallion Recipient	
IU School of Education	Mitchell Mosbey	Top 100 Award	
	Taylor Pannell	Amazing Jaguar Award; Top 100 Award	
Purdue School of Engineering &	Megan Newbury	2012 William M. Plater Civic Engagement Medallion Recipient	
Technology	Joe Spaulding	Amazing Jaguar Award	
	Oaksoon Callahan Danielle Davis Mary Kate Dugan	Top 100 Award2012 William M. Plater Civic EngagementMedallion Recipient2012 William M. Plater Civic EngagementMedallion Recipient	
	Riley Fore	Gail M & William M Plater International Scholarship for Community Engagement; Amazing Jaguar Award	
IU School of Liberal Arts	Ryan Logan	2012 William M. Plater Civic Engagement Medallion Recipient	
	Sarah Nathan	IUPUI Outstanding Women Student Leaders	
	Steven Nestor	Top 100 Award 2012 William M. Plater Civic Engagement	
	Taylor Rhodes Jeremy Sherer	Medallion Recipient Top 100 Award; Top 10 male; Amazing Jaguar Award	
IU School of Medicine	Emma Friday	Top 100 Award	
IU School of Public and	Laura DeMougin	2012 William M. Plater Civic Engagement Medallion Recipient 2012 William M. Plater Civic Engagement	
Environmental Affairs	Emily Sutter	Medallion Recipient	
	Anne Weiss	Amazing Jaguar Award	

Civically Engaged Students Receiving Campus & Community Awards

Sam H. Jones Scholars Receiving Campus and Community			
Awards & Recognitions			
2010-2011 (Cont.)			
School	Name	Award Type	
	Lael Hill	 2012 William M. Plater Civic Engagement Medallion Recipient 2012 William M. Plater Civic Engagement 	
	Linsday Hill	Medallion Recipient	
IU School of Social Work	Amgelica Jaramillo	Top 100 Award; 2012 William M. Plater Civic Engagement Medallion Recipient	
	Jaclyn Newton	2012 William M. Plater Civic Engagement Medallion Recipient	
	Rebeca Rodriguez	2012 William M. Plater Civic Engagement Medallion Recipient	
School of Physical Education and	Alyssa Gutierrez	Top 100 Award	
Tourism Management	Marcy Kerr	Top 100 Award	
	Kathryn DelaCruz	2012 William M. Plater Civic Engagement Medallion Recipient	
	Sarah Flores	Amazing Jaguar Award	
	Colleen Games	2012 William M. Plater Civic Engagement Medallion Recipient	
	Jessica Jackson	2012 William M. Plater Civic Engagement Medallion Recipient; Top 100 Award; IUPUI Outstanding Women Student Leaders; Top 10 Female; Amazing Jaguar Award	
Purdue School of Science	Daniel Popoola	2012 William M. Plater Civic Engagement Medallion Recipient	
	Jessie Rodenbeck	Top 10 Female; Top 100 Award; Amazing Jaguar Award	
	Kristyn Seibert	Top 100 Award	
	Jeremy Sherer	Top 100 Award	
	Ashley Winfield	2012 William M. Plater Civic Engagement Medallion Recipient; Top 100 Award ; IUPUI Outstanding Women Student Leaders; Amazing Jaguar Award	
University College	Vinayak Gupta	President of the IUPUI Student Foundation	

Table 5.2 highlights students who received funding or support from CSL who've also received awards & recognitions for their academic performance at IUPUI.

Schools offering a service learning course and receiving Service Learning Assistant(s) support from CSL

The Service Learning Assistant (SLA) program was designed to support community engaged faculty teaching and scholarship. Faculty can apply to CSL for an SLA to assist with:

- Design/implementation of a service learning class
- Conducting a community engaged research project
- Supporting capacity building for the expansion of service learning within a campus department or unit
- Implementing a professional service project in and with the community

During the 2011-2012 academic year, 38% of the service learning courses were supported by SLA funds.

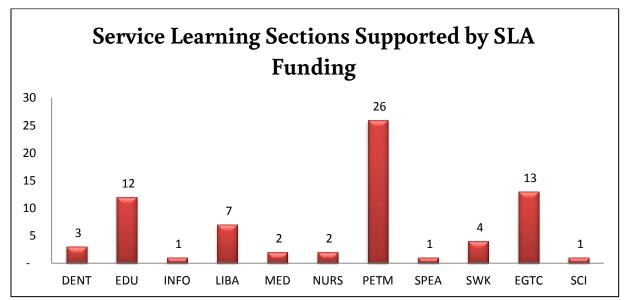


Figure 5.3 depicts the number of service learning courses within a school that were supported by a Service Learning Assistant.



School	Total Courses per School	SLA Supported Service Hours	SLA Supported Service Hours in Dollars
School of Dentistry	15	13,400	\$291,986.00
School of Education	21	3,861	\$84,131.19
School of Engineering and			
Technology	28	10,313	\$224,720.27
School of Informatics	3	220	\$4,793.80
School of Liberal Arts	64	3,763	\$81,995.77
School of Medicine	2	220	\$4,793.80
School of Nursing	37	220	\$4,793.80
School of Physical Education and			
Tourism Management	43	34,610	\$754,151.90
School of Public and Environmental			
Affairs	17	80	\$1,743.20
School of Science	7	75	\$1,634.25
School Social Work	13	2,080	\$45,323.20
Total	250	68,842	\$1,500,067.18

Economic Impact of SLA supported Service Learning Courses

Table 5.4 illustrates the amount of SLA funds distributed by the CSL to each school.



Community Partners

Faculty teaching a service learning course reported a combined total of 278 community partners, a 50% increase from the previous year. A database is being developed containing information about all of the community organizations involved with IUPUI in various ways.

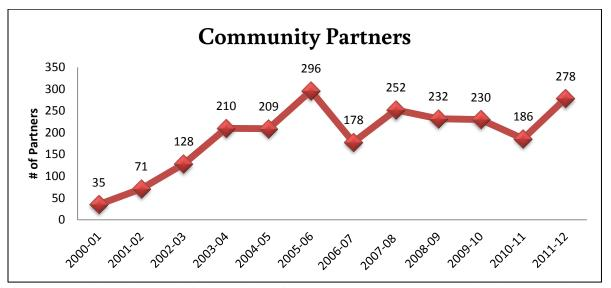


Figure 6.1 exhibits the trend of the number of community partners associated with a service learning course since 2000-2001.

Community Partners

(** means the community partner was associated with more than six service learning courses)



Athenaeum Foundation Babe Denny Neighborhood Group **Bangkok University** Batesville HS Men's Soccer Ben Davis High School* Ben Davis HS Freshman Girls' Volleyball Ben Davis HS Men's Basketball Bethesda Missionary Baptist Church Binford Redevelopment and Growth, INC. Boy Scouts of America Boys and Girls Club Broad Ripple Magnet Arts Middle and High School Brownsburg HS Girls' Basketball Campus and Community Life **Catholic Charities** Catholic Charities Refugee Resettlement* Cats Haven Center Grove HS Swimming Central Indiana Land Trust Champ Camp's Silver Sneaker Benefit Ball **Changing Footprints Chepkoilel Primary School** Christamore House Chulalongkorn University Coalition for Homelessness Intervention and Prevention College of the North Atlantic Comunidad e Tahdziu Concord Neighborhood Center Cottage Corner Clinic Cottage Home Neighborhood Association **Court Appointed Special Advocates** Covenant Christian High School Craine House Crestview elementary School Crispus Attucks High School Crooked Creek Community Development Corporation **Crossroads Industries** Damien Center Day Spring Center** Eagle Creek Eastern Howard HS Wrestling Edna Martin Christian Center **Eiteljorg** Museum

Elite Performing Arts Academy Emma Donna Middle School Emmerich Manual HS Girls' Volleyball Etz Chaim Sephardic Congregation **Even Start Family Literacy** Facultad de Odontologia Universidad Autonoma de Yucatan Faith, Hope and Love International Fall Creek Valley Middle School Feed America Fishback Creek Public Academy Freewheel'n **Gennesart Free Clinic** George Washington Community Center George Washington Community High School** Girl Scouts of America Girls Inc. ** Gleaners Food Bank of Indiana** **Global Peace Initiatives** Goodwill Industries Guerin Catholic High School Habitat for Humanity of Greater Indianapolis Hamilton County Conventions and Visitors Bureau Hamilton Humane Society Hawthorne Community Center Hawthorne Community Center's after school program at George Washington Community **High School** Head Start School #75 Helping Homeless Veterans and their Families (HVAF) Hendricks County School--Brownsburg HS, Pittsboro Elementary and Primary Schools Herron Community Saturday Arts Program Hidalgo Nuestra Casa (Mexican CBO) Holt HS Baseball Holy Family Shelter Hoosier Veterans Assistance Foundation Horizon House** HOSTS Mentoring Program Wayne Township School District** House visits for Veterans Humane Society iMentor

Indiana AIDS Fund Indiana Division of Historical Preservation and Archeology Indiana Historical Society Indiana Latino Coalition Indiana Medical History Museum Indiana National Road Association* Indiana Organ Procurement Organization Indiana School for the Deaf Indiana State Museum Indiana State Police Museum Indiana State Supreme Court Indiana University Health Indianapolis Animal Care & Control Indianapolis Convention and Visitor's Association's Rose Awards Indianapolis Convention Association (ICVA) Indianapolis DPW Indianapolis Marion County Public Library Indianapolis Metropolitan High School Indianapolis Museum of Art Indianapolis Parks and Recreation Indianapolis Public Schools Indianapolis Residents Indianapolis School On Wheels Indianapolis Zoo** Indy Parks Office of Land Stewardship **INShape Indiana** International Community Partners in Hidalgo, Mexico International Community Partners in Yucatan, Mexico IPS #109 IPS #15 IPS #31 IU Health IUPUI Center for Young Children **IUPUI** Department of Intramural & Recreational Sports **IUPUI DIGS** IUPUI Faculty, Staff & Students IUPUI make a difference day Jobs with Justice John H Boner Johnson County History Museum Joy's House **Julian** Center

Keep Indianapolis Beautiful Kids Club King Mongkut's Institute of Technology, Thonburi Kingmongut's Institute of Technology, Ladkrabang, Thailand Lawrence North High School Lewa Orphanage Lighthouse Center Little Red Door Lorna Kiplagat High Altitude Training Centre (HATC) in Iten, Kenya Mahasarakham University, Thailand Mahidol University Marion County Commission on Youth Marion County DCS Marion County Health Department Marion County Public Health Department Martin Center Mary Rigg Community Center Mendricks Boys and Girls Metamora Merchants Association Metropolitan Planning Organization Midtown Mental Health Center Midwest Food bank** Moi Girls High School Moi University, Kenya Mom Project Morning Star School **Morristown HS Gymnastics** Motor Activity Clinic Mt. Vernon HS Football National Council on Educating Black Children (Indianapolis) National FFA Convention National Institute for Fitness and Health National Kidney Foundation of Indiana Neighborhood Christian Legal Clinic NFL Community Health Day Norton University, Cambodia Occupy Indianapolis **Operation Hire a Hoosier Vet Career Fair** Outreach Inc. Partners In Housing Perry Meridian HS Volleyball Pike High School Pike High School and Freshman Center

Pike Township School District Freshman Center Pike Township Tutoring Program **Polis** Center Poor House Public Action in Correctional Effort Offender Aid and Restoration **Purity Preparatory** Read Up Rebuilding the Wall Riley Children's Hospital Ronald McDonald House Salvation Army Samaritan's Feet Project School of Excellence (SENSE) Charter School Schools on Wheels** Seal Indiana Secure Inc. (Umoja Church) Shelby community Health Clinic Silpakorn University SITE (transition-to-work program for IPS students w/ special needs) **Skiles Test Elementary School** South Calvary Baptist Church **Special Olympics** St. Mark. Church food program St. Thomas More Clinic St. Vincent de Paul St. Vincent's Foundation St. Vincent's Hospital Physician's Recognition Gala STEP UP INC Suan Dusit Rajabhat University Survive Alive! Susan Komen Foundation

Taste of the NFL **Teacher's Treasures** Thai Higher Education Commission The Children's Museum The Indiana State Museum The Julian Center The Lords Pantry Thomas Carr Howe HS Football Timmy Global Health** Transition to the Real World of World: Working with Individuals with Disabilities **Trinity Free Clinic** Trinity Lutheran Church & School UNITE/HERE United Way of Central Indiana Univerisdad Autonoma del Estado de Hidalgo Universidad Autonoma del Estado de Yucatan University College Advisors VA Hospital Vivo Law Volunteers in Medicine (Columbus, IN) Volunteers of America Volunteers of America of Indiana Midwest Food Bank Food Shelter Walker Theater Wayne Township Schools WFYI Wheeler Mission Wheeler Mission Ministries William Penn Elementary WINGS OVER HAITI Wishard's Take Charge Lite program YMCA

